# DELABIE



### **DELABIE**

UK RECOMMENDED PRICE EXCL. VAT FROM 01/01/2023 TO 31/12/2023 These prices may be subject to change

#### **CONTACTS**

### HEAD OFFICE & PRODUCTION SITE

18, rue du Maréchal Foch 80130 Friville FRANCE

#### **UK OFFICE**

Henderson House Hithercroft Road Wallingford Oxon OX10 9DG

#### delabie.co.uk

Please contact our Sales Team for details of your local Sales Representative (13 Area Sales Managers cover the UK market).

#### SALES

Tel. 01491 824449 Fax 01491 825727 orders@delabie.co.uk

### COMMERCIAL ADVICE SPECIFICATION SUPPORT

Tel. 01491 526820 Fax 01491 825727 commercial.advice@delabie.co.uk

#### **QUOTES & PROJECTS**

Tel. 01491 821822 Fax 01491 825727 quotes@delabie.co.uk

#### **TECHNICAL SUPPORT**

Tel. 01491 821821 Fax 01491 825727 technical@delabie.co.uk



Certification ISO 9001: 2015 quality management systems

#### **ACS**

#### Certificate of Sanitary Conformity.

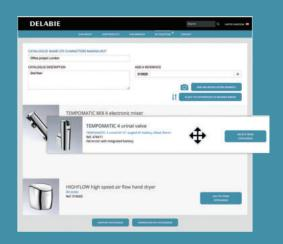
All DELABIE products conform to the CPDW\* directive modified 29/05/1997, and the French Ministry of Health circular DGS/SD7A2002 no. 571 dated 25/11/2002.

\* Construction Products in Contact with Drinking Water (European Commission).

### delabie.co.uk available features



#### SUITABLE FOR TABLETS AND SMARTPHONES



#### **CREATE A PERSONALISED CATALOGUE**

Create your own catalogue using your own product selection.

You can **personalise** it by giving it a project name and description, by choosing the order for the products to appear and by adding lifestyle images.

This catalogue will then be available in **Word**, **PDF and Excel** formats.

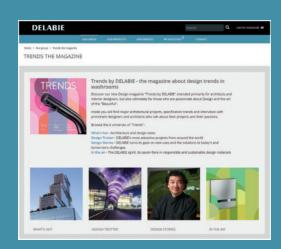


### BIM: DELABIE'S CORE PRODUCTS ARE NOW AVAILABLE

To meet the requirements of BIM technology, DELABIE has modelled its core products.

Available in 3 formats - **REVIT, IFC** and **ARCHICAD**, the files can be downloaded via the relevant product data sheet or via datashare.

The list of references available in BIM format is available in Our Services - BIM Files.



### TRENDS THE MAGAZINE: THE DESIGN TRENDS TAB

Browse the "Trends by DELABIE" magazine intended for those who are passionate about Design and the art of the "Beautiful".

Discover the 4 universes of "Trends" with major international projects, specification trends as well as interviews with prominent designers and architects who talk about their projects and their passions.

#### **DELABIE**



 BLACK MAGIC RANGE



INDIVIDUAL WASHBASINS 17
MULTIPLE WASHBASINS 33



WC PANS - WC PANS WITH CISTERNS......41
TOILET SEATS.......47

DESIGN RANGE 15



INDIVIDUAL URINALS 51
URINAL DIVIDERS 54
TROUGH URINALS 56



SHOWER TRAYS......62



WASHBASINS 66
WASHBASINS WITH INTEGRATED TAPS 68
WC PANS - SQUAT WC PANS 70
WASHBASIN AND WC COMBINATIONS 73
URINALS 76

SECURE SECTOR RANGE



HOSPITAL AND PROFESSIONAL RANGE



ADVICE INDEX 95



## **Black Magic**







- Teflon® or PTFE finish: withstands intensive use, withstands chemical products and is easy to clean
- Design: black is forever in fashion, a sure bet that is timeless, brings style to washrooms
- Go all black: perfectly matches with BLACK BINOPTIC taps and matte black finish hygienic accessories

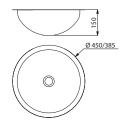
#### HEMI Ø 385 washbasin

For recessed installation from above or below



- · Round basin for recessed installation from above or below.
- Basin internal diameter: 385mm.
- Cut-out basin diameter:
- 400mm for installation from above,
- 380mm for installation from below. • Bacteriostatic 304 stainless steel.
- Stainless steel thickness: 0.8mm.
- Matte black Teflon® finish.
- One-piece, seam-free pressed bowl.
- Rounded edges prevent injury.
- Supplied without waste. Waste with black finish can be added (6110BK) or chrome finish (6110).
- · Without overflow.
- CE marked. Complies with European standard EN 14688.
- · Weight: 1.6kg.
- 10-year warranty.

For taps see the DELABIE catalogue "Water Controls for Public and Commercial Places" (DOC 609UK).



120490BK

#### HEMI inset washbasin Ø 385mm from above or below Matte black Teflon® finish 120490BK £232.74 **HYGIÉNA** waste Black finish 6110BK £52.96 Chrome finish 6110 £31.02

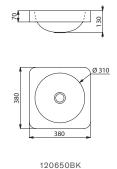
#### **QUADRA** washbasin

Countertop



- Countertop, semi-recessed washbasin, 380 × 380mm.
- Suitable for use with wall-mounted or extended mixer/tap.
- Basin internal diameter: 310mm.
- Cut-out basin diameter: 310mm.
- Bacteriostatic 304 stainless steel.
- Stainless steel thickness: 1.2mm.
- Matte black Teflon® finish.
- One-piece, seam-free pressed bowl.
- · Rounded edges prevent injury.
- Supplied without waste. Waste with black finish can be added (6110BK) or chrome finish (6110).
- · Without overflow.
- CE marked. Complies with European standard EN 14688.
- Weight: 3kg.
- 10-year warranty.

For taps see the DELABIE catalogue "Water Controls for Public and Commercial Places" (DOC 609UK).



Countertop QUADRA washbasin		
Matte black Teflon® finish	120650BK	£515.36
HYGIÉNA waste		
Black finish	6110BK	£52.96
Chrome finish	6110	£31.02

: dispatch within 6 weeks : stock item





- Teflon® or PTFE finish: withstands intensive use, withstands chemical products and is easy to clean
- Design: black is forever in fashion, a sure bet that is timeless, brings style to washrooms
- Go all black: perfectly matches with BLACK BINOPTIC taps and matte black finish hygienic accessories

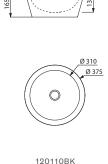
#### **ALGUI** washbasin

Countertop



- · Countertop washbasin, Ø 375mm.
- Suitable for use with wall-mounted or extended mixer/tap.
- Basin internal diameter: 310mm.
- Bacteriostatic 304 stainless steel.
- Stainless steel thickness: 1.2mm.
- Matte black Teflon® finish.
- One-piece, seam-free pressed bowl.
- Rounded edges prevent injury.
- Supplied without waste. Waste with black finish can be added (6110BK) or chrome finish (6110).
- · Without overflow.
- CE marked. Complies with European standard EN 14688.
- Weight: 3.8kg.
- 10-year warranty.

For taps see the DELABIE catalogue "Water Controls for Public and Commercial Places" (DOC 609UK).



ALGUI countertop washbasin			
Matte black Teflon® finish		120110BK	£618.36
HYGIÉNA waste			
Black finish		6110BK	£52.96
Chrome finish	Û	6110	£31.02

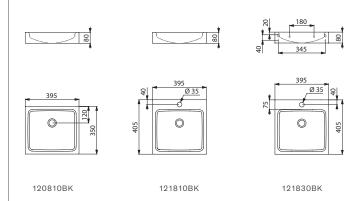
#### **UNITO** washbasin

Countertop or wall-mounted



- Countertop or wall-mounted washbasin, 395 × 350 or 405mm depending on the model.
- Suitable for use with wall-mounted or extended mixer/tap.
- Bacteriostatic 304 stainless steel.
- Stainless steel thickness: 1.2mm.
- Matte black Teflon® finish.
- Rounded edges prevent injury.
- Supplied without waste. Waste with black finish can be added (6110BK) or chrome finish (6110).
- Without overflow.
- CE marked. Complies with European standard EN 14688.
- Weight: 3.3kg for 120810BK model; 3.6kg for models 121810BK and 121830BK.
- 10-year warranty.

For taps see the DELABIE catalogue "Water Controls for Public and Commercial Places" (DOC 609UK).



UNITO countertop washbasin - Matte	black Teflon®	finish	
Without tap hole		120810BK	£494.79
With central tap hole Ø 35mm	Û	121810BK	£555.19
UNITO wall-mounted washbasin - Ma	tte black Teflo	n® finish	
With central tap hole Ø 35mm		121830BK	£542.72
HYGIÉNA waste			
Black finish		6110BK	£52.96
Chrome finish	Û	6110	£31.02
<u> </u>		_	

: dispatch within 6 weeks : stock item





- Teflon® or PTFE finish: withstands intensive use, withstands chemical products and is easy to clean
- Design: black is forever in fashion, a sure bet that is timeless, brings style to washrooms
- Go all black: perfectly matches with BLACK BINOPTIC taps and matte black finish hygienic accessories

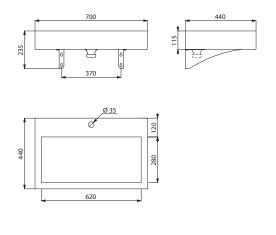
#### **AQUEDUTO** washbasin

Wall-mounted with concealed waste outlet



- Wall-mounted washbasin, 700 × 440mm.
- Simple and timeless design.
- Bacteriostatic 304 stainless steel.
- Stainless steel thickness: 1.2mm.
- Matte black Teflon® finish.
- Rounded edges prevent injury.
- Supplied with waste 11/4".
- Without overflow.
- Supplied with fixing elements and supports.
- CE marked. Complies with European standard EN 14688.
- Weight: 12kg.
- 10-year warranty.

For taps see the DELABIE catalogue "Water Controls for Public and Commercial Places" (DOC 609UK).



121150BK

**AQUEDUTO** wall-mounted washbasin 121150BK £1,011.08 Matte black Teflon® finish With central tap hole Ø 35mm

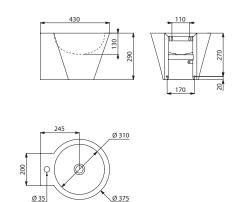
#### **MINI BAILA washbasin**

Wall-mounted



- Wall-mounted washbasin.
- Basin internal diameter: 310mm.
- Design-led styling.
- Bacteriostatic 304 stainless steel.
- Stainless steel thickness: 1mm.
- Matte black Teflon® finish.
- Rounded edges prevent injury.
- Supplied without waste. Waste with black finish can be added (6110BK) or chrome finish (6110).
- Without overflow. Supplied with fixing elements.
- CE marked. Complies with European standard EN 14688.
- Weight: 4.1kg.
- 10-year warranty.

For taps see the DELABIE catalogue "Water Controls for Public and Commercial Places" (DOC 609UK).



121180BK

MINI BAILA wall-mounted washbasin - Matte black Teflon® finish			
With central tap hole Ø 35mm		121180BK	£649.23
HYGIÉNA waste			
Black finish		6110BK	£52.96
Chrome finish		6110	£31.02

: dispatch within 6 weeks : stock item





- Teflon® or PTFE finish: withstands intensive use, withstands chemical products and is easy to clean
- Design: black is forever in fashion, a sure bet that is timeless, brings style to washrooms
- Go all black: perfectly matches with black tempered glass WC control plates and matte black finish hygienic accessories

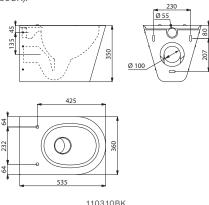
#### S21 S, 700 S and S21 P WC pans

Wall-hung or floor-standing



- Wall-hung or floor-standing WC.
- Elegant and simple design.
- Bacteriostatic 304 stainless steel. Stainless steel thickness: 1.5mm.
- Matte black Teflon® finish.
- One-piece pressed WC bowl, seam-free for easy maintenance and better hygiene.
- · Concealed perimetral flushing rim.
- Horizontal water inlet Ø 55mm.
- Horizontal or vertical waste outlet depending on the model, Ø 100mm.
- Water saving: works with 4L or more of water.
- Pre-drilled holes for fixing the toilet seat. Supplied with stainless steel blanking caps when installed without toilet seat.
- Quick and easy to install from the front thanks to a stainless steel mounting frame or 2 access panels with TORX security screws depending on the model.
- CE marked. Complies with European standard EN 997 for 4L flush.
- Option: seats with or without lid (see page 47).
- Weight: 11kg for model S21 S; 14.5kg for model 700 S; 14kg for model S21 P.
- 10-year warranty.

For taps see the DELABIE catalogue "Water Controls for Public and Commercial Places" (DOC 609UK).



 WC pan - Matte black Teflon® finish

 Wall-hung WC pan (S21 S)
 110310BK
 £1,245.59

 Wall-hung WC pan for people with reduced mobility (700 S)
 110710BK
 £1,505.09

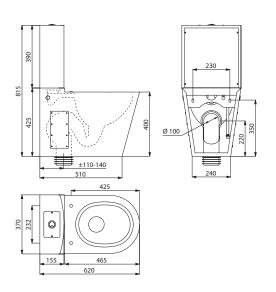
 Floor-standing WC pan (S21 P)
 110300BK
 £1,358.77

#### MONOBLOCO S21 WC pan

With cistern



- Floor-standing WC with dual flush cistern 3L/6L.
- Bacteriostatic 304 stainless steel. Stainless steel thickness: 1.5mm.
- Matte black Teflon® finish.
- One-piece pressed WC bowl, seam-free for better hygiene.
- Concealed perimetral flushing rim. Water supply can be recessed from below or exposed from the side (right/left).
- Recessed horizontal or vertical waste outlet.
   Supplied with PVC pipe.
- Pre-drilled holes for fixing the toilet seat. Supplied with stainless steel blanking caps when installed without toilet seat.
- Quick to install: 2 access panels with TORX security screws.
- CE marked. Complies with European standard EN 997 for 4L flush.
- Option: seats with or without lid (see page 47).
- Weight: 21kg.
- 10-year warranty.



110390BK

MONOBLOCO S21 WC pan with cistern Matte black Teflon® finish	110390BK	£1,889.16
	<b>€</b> >	1





- Teflon® or PTFE finish: withstands intensive use, withstands chemical products and is easy to clean
- Design: black is forever in fashion, a sure bet that is timeless, brings style to washrooms
- Go all black: perfectly matches with black tempered glass urinal controls

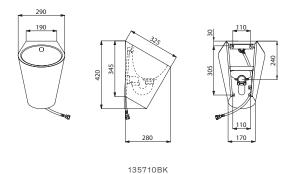
#### **FINO** urinal

Rimless



- Wall-hung individual rimless urinal.
- Compatible with all standard frame systems on the market.
- Bacteriostatic 304 stainless steel. Stainless steel thickness: 1.2mm.
- Matte black Teflon® finish.
- Rear water inlet (recessed).
- Recessed or exposed horizontal waste outlet.
- Concealed trap.
- Quick and easy to install from the front thanks to a stainless steel mounting frame.
- Supplied with a 11/2" P trap. Supplied with fixing elements.
- CE marked. Complies with European standard EN 13407 for a 2-litre flush.
- Weight: 3.5kg.
- 10-year warranty.

For valves, see recommendations for individual urinals on page 59.



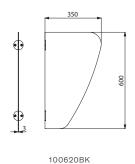
FINO wall-hung urinal - Rear water inlet (recessed) - Matte black Teflon® finish

#### **AZA** divider

Wall-mounted



- Wall-mounted urinal divider.
- Bacteriostatic 304 stainless steel.
- Stainless steel thickness: 3mm.
- Matte black Teflon® finish.
- Rounded edges.
- Supplied with fixing elements and TORX anti-theft screws.
- Weight: 4kg.
- 10-year warranty.

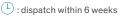


AZA wall-mounted urinal divider Matte black Teflon® finish - Height 600mm



100620BK

£340.36







### Washbasins





MULTIPLE WASHBASINS TROUGHS









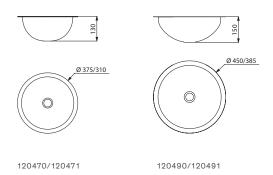
#### HEMI Ø 310mm and Ø 385mm washbasins

For recessed installation from above or below



- Round basin for recessed installation from above or below.
- · Basin internal diameter: 310mm or 385mm.
- Cut-out basin diameter for Ø 310mm model: 330mm for installation from above, 310mm for installation from below.
- Cut-out basin diameter for Ø 385mm model: 400mm for installation from above, 380mm for installation from below.
- Bacteriostatic 304 stainless steel.
- Stainless steel thickness: 0.8mm.
- One-piece, seam-free pressed bowl.
- Rounded edges prevent injury.
- Supplied with 11/4" waste.
- Without overflow.
- CE marked. Complies with European standard EN 14688.
- Weight: 1.5kg for 120470/120471 models; 1.6kg for 120490/120491 models.
- 10-year warranty.

For taps see the DELABIE catalogue "Water Controls for Public and Commercial Places" (DOC 609UK).



HEMI washbasin Ø 310mm for recessed installation from above or below			
Polished satin 304 stainless steel		120470	£121.11
Bright polished 304 stainless steel		120471	£170.56
HEMI washbasin Ø 385mm for recessed installation from above or below			
Polished satin 304 stainless steel		120490	£145.89
Bright polished 304 stainless steel		120491	£194.92

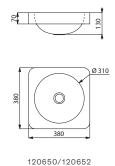
#### **QUADRA** washbasin

Countertop

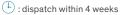


- Countertop, semi-recessed washbasin, 380 × 380mm.
- Suitable for use with wall-mounted or extended mixer/tap.
- Basin internal diameter: 310mm.
- Cut-out diameter: 310mm.
- Bacteriostatic 304 stainless steel.
- Stainless steel thickness: 1.2mm.
- Dual finish is available: bright polished basin interior and polished satin exterior.
- One-piece, seam-free pressed bowl.
- Rounded edges prevent injury.
- Supplied with 11/4" waste.
- Without overflow.
- CE marked. Complies with European standard EN 14688.
- Weight: 3kg.
- 10-year warranty.

For taps see the DELABIE catalogue "Water Controls for Public and Commercial Places" (DOC 609UK).



Countertop QUADRA washbasin			
Polished satin 304 stainless steel		120650	£417.77
Dual finish 304 stainless steel	<u>(L)</u>	120652	£536.02





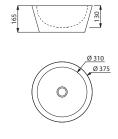
#### **ALGUI** washbasin

#### Countertop



- Countertop washbasin, Ø 375mm.
- Suitable for use with wall-mounted or extended mixer/tap.
- Basin internal diameter: 310mm.
- Bacteriostatic 304 stainless steel.
- Stainless steel thickness: 1.2mm.
- Dual finish is available: bright polished basin interior and polished satin exterior.
- One-piece, seam-free pressed bowl.
- Rounded edges prevent injury.
- Supplied with 11/4" waste.
- · Without overflow.
- CE marked. Complies with European standard EN 14688.
- Weight: 3.8kg.
- 10-year warranty.

For taps see the DELABIE catalogue "Water Controls for Public and Commercial Places" (DOC 609UK).



120110/120112

ALGUI countertop washbasin			
Polished satin 304 stainless steel	Û	120110	£511.65
Dual finish 304 stainless steel	(L)	120112	£671.56

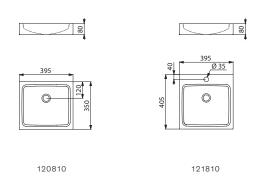
#### **UNITO** washbasin

Countertop

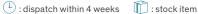


- Countertop washbasin, 395 × 350 or 405mm depending on the model.
- Suitable for use with wall-mounted or extended mixer/tap.
- Bacteriostatic 304 stainless steel.
- Stainless steel thickness: 1.2mm.
- Rounded edges prevent injury.
- Supplied with 11/4" waste.
- Without overflow.
- CE marked. Complies with European standard EN 14688.
- Weight: 3.3kg for 120810 model; 3.6kg for 121810 model.
- 10-year warranty.

For taps see the DELABIE catalogue "Water Controls for Public and Commercial Places" (DOC 609UK).



UNITO countertop washbasin - Polished satin 304 stainless steel			
Without tap hole	(L)	120810	£395.94
With central tap hole Ø 35mm	<u>(L)</u>	121810	£450.75





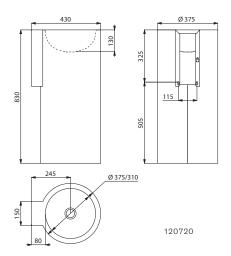
#### **REDO-T** washbasin

Floor-standing



- Floor-standing washbasin, height 830mm. Basin internal diameter: 310mm.
- Design-led styling.
- Bacteriostatic 304 stainless steel. Stainless steel thickness: 0.8mm.
- Rounded edges prevent injury.
- Supplied with 11/4" waste. Without overflow. Supplied with fixing elements.
- CE marked. Complies with European standard EN 14688.
- · Weight: 14kg.
- 10-year warranty.

For taps see the DELABIE catalogue "Water Controls for Public and Commercial Places" (DOC 609UK).



REDO-T floor-standing washbasin - Polished satin 304 stainless steel			
Without tap hole	(L)	120720	£682.23
With central tap hole Ø 35mm	(L)	121720	£682.23

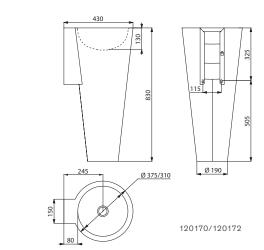
#### **BAILA** washbasin

Floor-standing



- Floor-standing washbasin, height 830mm. Basin internal diameter: 310mm.
- Design-led styling.
- Bacteriostatic 304 stainless steel. Stainless steel thickness: 0.8mm.
- Dual finish is available: bright polished basin interior and polished satin exterior.
- Rounded edges prevent injury.
- Supplied with 11/4" waste. Without overflow. Supplied with fixing elements.
- CE marked. Complies with European standard EN 14688.
- Weight: 12kg.
- 10-year warranty.

For taps see the DELABIE catalogue "Water Controls for Public and Commercial Places" (DOC 609UK).



Floor-standing BAILA washbasin without tap hole				
Polished satin 304 stainless steel	120170	£639.59		
Dual finish 304 stainless steel	120172	£767.50		
Floor-standing BAILA washbasin with central tap hole Ø 35mm				
Polished satin 304 stainless steel	121170	£639.59		

: dispatch within 4 weeks : stock item



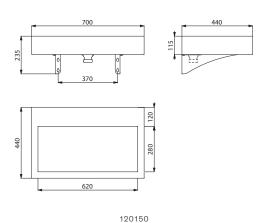
#### **AQUEDUTO** washbasin

Wall-mounted with concealed waste outlet



- Wall-mounted washbasin, 700 × 440mm.
- Simple and timeless design.
- Bacteriostatic 304 stainless steel.
- Stainless steel thickness: 1.2mm.
- · Rounded edges prevent injury.
- Supplied with 11/4" waste.
- Without overflow.
- Supplied with brackets and fixing elements.
- CE marked. Complies with European standard EN 14688.
- Weight: 12kg.
- 10-year warranty.

For taps see the DELABIE catalogue "Water Controls for Public and Commercial Places" (DOC 609UK).



Wall-mounted AQUEDUTO washbasin - Polished satin 304 stainless steel				
Without tap hole	Û	120150	£742.16	
With central tap hole Ø 35mm	1	121150	£742.16	
Available on request: other lengths (600	0mm - 1,800mr	n)		

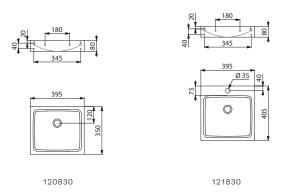
#### **UNITO** washbasin

Wall-mounted



- Wall-mounted washbasin, 395 × 350 or 405mm depending on model.
- Simple and timeless design.
- Bacteriostatic 304 stainless steel.
- Stainless steel thickness: 1.2mm.
- Rounded edges prevent injury.
- Supplied with 11/4" waste.
- Without overflow.
- Supplied with fixing elements.
- CE marked. Complies with European standard EN 14688.
- Weight: 3.3kg for 120830 model; 3.6kg for 121830 model.
- 10-year warranty.

For taps see the DELABIE catalogue "Water Controls for Public and Commercial Places" (DOC 609UK).



Wall-mounted UNITO washbasin - Polished satin 304 stainless steel				
Without tap hole		120830	£395.94	
With central tap hole Ø 35mm	Û	121830	£450.75	
		_		



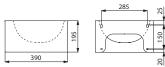
#### **FACIL** hand washbasin

Wall-mounted



- Wall-mounted hand washbasin, 360 × 390mm.
- Basin internal diameter: 310mm.
- Clean and simple design.
- Bacteriostatic 304 stainless steel.
- Stainless steel thickness: 1.2mm.
- Rounded edges prevent injury.
- Supplied with 11/4" waste.
- Without overflow.
- Supplied with fixing elements.
- CE marked. Complies with European standard EN 14688.
- Weight: 4.1kg.
- 10-year warranty.

For taps see the DELABIE catalogue "Water Controls for Public and Commercial Places" (DOC 609UK).





120800

#### **REDO** hand washbasin

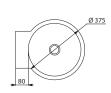
Wall-mounted



- Wall-mounted hand washbasin.
- Basin internal diameter: 310mm.
- Clean and simple design.
- Bacteriostatic 304 stainless steel.
- Stainless steel thickness: 1.2mm.
- Rounded edges prevent injury.
- Supplied with 11/4" waste.
- · Without overflow.
- Supplied with fixing elements.
- CE marked. Complies with European standard EN 14688.
- Weight: 3kg.
- 10-year warranty.

For taps see the DELABIE catalogue "Water Controls for Public and Commercial Places" (DOC 609UK).





120710

Wall-mounted FACIL hand washbasin Polished satin 304 stainless steel		
Without tap hole	120800	£341.28
With right tap hole Ø 35mm	121800	£341.28

(-)	:	dis	patc	h	within	4	weeks

Tr.	$\geq$	: stock i	
L UI	IJ	: STOCK I	ten

Wall-mounted REDO hand washbasin Polished satin 304 stainless steel			
Without tap hole		120710	£358.16
With central tap hole Ø 35mm	1	121710	£358.16

#### **MINIMAL** hand washbasin

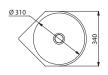
Wall-mounted - Corner washbasin



- Wall-mounted hand washbasin for installation in corners (walls at 90°).
- Basin internal diameter: 310mm.
- Clean and simple design.
- Bacteriostatic 304 stainless steel.
- Stainless steel thickness: 1.2mm.
- Rounded edges prevent injury.
- Supplied with 11/4" waste.
- · Without overflow.
- Supplied with fixing elements.
- CE marked. Complies with European standard EN 14688.
- · Weight: 4kg.
- 10-year warranty.

For taps see the DELABIE catalogue "Water Controls for Public and Commercial Places" (DOC 609UK).





120550

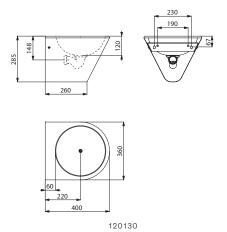
#### **BOB** hand washbasin

Wall-mounted with concealed drainage



- Wall-mounted hand washbasin.
- Basin internal diameter: 310mm.
- Clean and simple design.
- Bacteriostatic 304 stainless steel.
- Stainless steel thickness: 1.2mm.
- Rounded edges prevent injury.
- Vandal-resistant: shrouded basin, concealed trap.
- Quick and easy to install from the front thanks to a stainless steel mounting frame.
- Supplied with 11/2" waste and trap.
- Without overflow.
- Supplied with fixing elements.
- CE marked. Complies with European standard EN 14688.
- Available for cross wall installation in service ducts (see page 66).
- Weight: 5.5kg.
- 10-year warranty.

For taps see the DELABIE catalogue "Water Controls for Public and Commercial Places" (DOC 609UK).



Wall-mounted MINIMAL hand washbasin Polished satin 304 stainless steel			
Without tap hole	(L)	120550	£382.47
With central tap hole Ø 35mm	Û	121550	£382.47

Wall-mounted BOB hand washbasin Polished satin 304 stainless steel			
Without tap hole		120130	£402.04
With right tap hole Ø 35mm	Û	121130	£402.04

: dispatch within 4 weeks : stock item



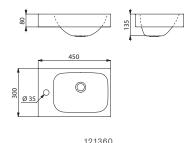
#### **LAVANDO** hand washbasin

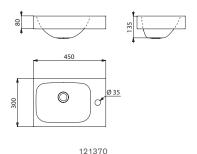
Wall-mounted



- Wall-mounted hand washbasin, 450 × 300mm.
- · Bacteriostatic 304 stainless steel.
- Stainless steel thickness: 1.2mm.
- Rounded edges prevent injury.
- With Ø 35mm tap hole on left or right.
- Supplied with 11/4" waste. Without overflow. Supplied with fixing elements.
- CE marked. Complies with European standard EN 14688.
- Weight: 3.2kg.
- 10-year warranty.

For taps see the DELABIE catalogue "Water Controls for Public and Commercial Places" (DOC 609UK).





Wall-mounted LAVANDO hand washbasin Polished satin 304 stainless steel		
With left tap hole Ø 35mm	121360	£408.10
With right tap hole Ø 35mm	121370	£408.10

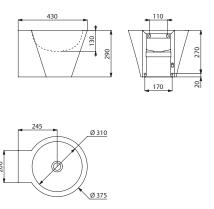
#### **MINI BAILA washbasin**

Wall-mounted



- Wall-mounted washbasin.
- Basin internal diameter: 310mm.
- Design-led styling.
- Bacteriostatic 304 stainless steel.
- Stainless steel thickness: 1mm.
- Dual finish is available: bright polished basin interior and polished satin exterior.
- Rounded edges prevent injury.
- Supplied with 11/4" waste. Without overflow. Supplied with fixing elements.
- CE marked. Complies with European standard EN 14688.
- Weight: 4.1kg.
- 10-year warranty.

For taps see the DELABIE catalogue "Water Controls for Public and Commercial Places" (DOC 609UK).



Wall-mounted MINI BAILA washbasin without tap hole					
Polished satin 304 stainless steel		120180	£479.99		
Dual finish 304 stainless steel	( <u>L</u> )	120182	£609.13		
Wall-mounted MINI BAILA washbasin with central tap hole Ø 35mm					
Polished satin 304 stainless steel		121180	£479.99		

120180/120182

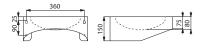
#### **PMR XS hand washbasin**

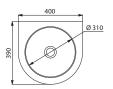
Wall-mounted



- Wall-mounted hand washbasin.
- Basin internal diameter: 310mm.
- Bacteriostatic 304 stainless steel.
- Stainless steel thickness: 1.2mm.
- Rounded edges prevent injury.
- Supplied with 11/4" waste.
- Without overflow.
- Supplied with fixing elements.
- CE marked. Complies with European standard EN 14688.
- Available for cross wall installation in service ducts (see page 67).
- Weight: 3.9kg.
- 10-year warranty.

For taps see the DELABIE catalogue "Water Controls for Public and Commercial Places" (DOC 609UK).





120400

#### Wall-mounted PMR XS hand washbasin - Polished satin 304 stainless steel Without tap hole 120400 £294.22 With right tap hole Ø 35mm 123400 £294.22





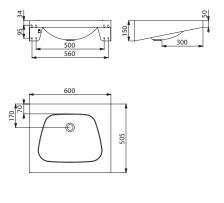
#### **TRAPEZ** washbasin

Wall-mounted



- Wall-mounted washbasin, 600 × 505mm.
- Washbasin suitable for people with reduced mobility.
- Bacteriostatic 304 stainless steel.
- Stainless steel thickness: 1.2mm.
- Rounded edges prevent injury.
- Supplied with 11/4" waste.
- Without overflow.
- Supplied with fixing elements.
- CE marked. Complies with European standard EN 14688.
- Weight: 5.5kg.
- 10-year warranty.

For taps see the DELABIE catalogue "Water Controls for Public and Commercial Places" (DOC 609UK).



Wall-mounted TRAPEZ washbasin - Polished satin 304 stainless steel				
Without tap hole		120270	£409.32	
With central tap hole Ø 35mm		121270	£409.32	

120270

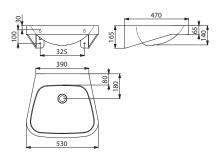
#### **FRAJU** washbasin

Wall-mounted

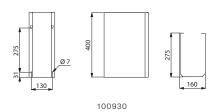


- Wall-mounted washbasin, 530 × 470mm.
- · Bacteriostatic 304 stainless steel.
- Stainless steel thickness: 1.2mm for the bowl and 1.5mm for the surround.
- Rounded edges prevent injury.
- Supplied with 11/4" waste. Without overflow. Supplied with fixing elements.
- CE marked. Complies with European standard EN 14688.
- Weight: 4.65kg.
- Option to add a bacteriostatic 304 stainless steel trap cover, stainless steel thickness: 1.2mm.
- 10-year warranty.

For taps see the DELABIE catalogue "Water Controls for Public and Commercial Places" (DOC 609UK).



120430



Wall-mounted FRAJU washbasin - Polished satin 304 stainless steel				
Without tap hole	120430	£390.15		
With central tap hole Ø 35mm	121430	£390.15		
Trap cover for FRAJU washbasin				
Polished satin 304 stainless steel	100930	£153.51		

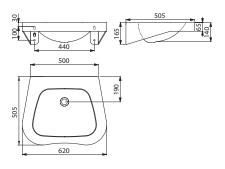
#### **FRAJU PMR washbasin**

Wall-mounted



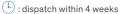
- Wall-mounted washbasin, 620 × 505mm.
- Washbasin suitable for people with reduced mobility.
- Bacteriostatic 304 stainless steel.
- Stainless steel thickness: 1.2mm for the bowl and 1.5mm for the surround.
- Rounded edges prevent injury.
- Supplied with 11/4" waste. Without overflow. Supplied with fixing elements.
- CE marked. Complies with European standard EN 14688.
- Weight: 5kg.
- 10-year warranty.

For taps see the DELABIE catalogue "Water Controls for Public and Commercial Places" (DOC 609UK).



120440

Wall-mounted FRAJU PMR washbasin - Polished satin 304 stainless steel				
Without tap hole		120440	£447.71	
With central tap hole Ø 35mm	Û	121440	£447.71	
	4			





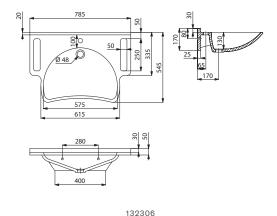
#### **MINERALCAST PMR washbasin**

Wall-mounted



- Wall-mounted washbasin,  $785 \times 545 \times 170$  mm.
- With integral side grips which can be used as a support or a towel holder.
- Sleek and smooth lines.
- MINERALCAST: composite material consisting of natural minerals and polyester resin.
- Ideal for use in hospitals or public and commercial places.
- Shallow washbasin suitable for people with reduced mobility.
- Uniform, non-porous surface is easy to clean.
- One-piece cast washbasin, seam-free, for easy maintenance and better hygiene.
- Warm to the touch.
- Without overflow.
- Supplied with fixing elements.
- White, RAL 9016.
- CE marked. Complies with European standard EN14688.
- Weight: 21.5kg.
- 10-year warranty.

For taps see the DELABIE catalogue "Water Controls for Public and Commercial Places" (DOC 609UK) and "Water Controls for Healthcare Facilities" (DOC 900UK).





132306 £674.32







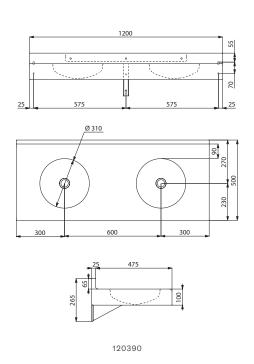
#### **DUPLO RP multiple washbasin**


Wall-mounted - Double washbasin



- Wall-mounted washbasin, for 2 services, 1,200 × 500mm.
- With an upstand to protect the wall from splashing and improve hygiene.
- Basin internal diameter: 310mm.
- · Bacteriostatic 304 stainless steel.
- Stainless steel thickness: 1.5mm.
- Rounded edges prevent injury.
- Supplied with two 11/4" wastes.
- · Without overflow.
- Supplied with brackets and fixing elements.
- CE marked. Complies with European standard EN 14688.
- Weight: 15kg.
- 10-year warranty.

For taps see the DELABIE catalogue "Water Controls for Public and Commercial Places" (DOC 609UK).





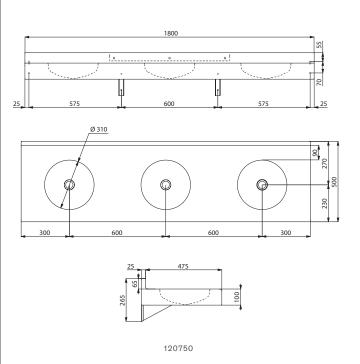
#### **TRIPLO RP multiple washbasin**

Wall-mounted - Triple washbasin

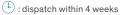


- Wall-mounted washbasin, for 3 services, 1,800 × 500mm.
- With an upstand to protect the wall from splashing and improve hygiene.
- Basin internal diameter: 310mm.
- Bacteriostatic 304 stainless steel.
- Stainless steel thickness: 1.5mm.
- Rounded edges prevent injury.
- Supplied with three 11/4" wastes.
- Without overflow.
- Supplied with brackets and fixing elements.
- CE marked. Complies with European standard EN 14688.
- · Weight: 22kg.
- 10-year warranty.

For taps see the DELABIE catalogue "Water Controls for Public and Commercial Places" (DOC 609UK).



Wall-mounted TRIPLO RP multiple washbasin - Polished satin 304 st. steel			
Without tap holes	<u>(L)</u>	120750	£1,266.38
With three central tap holes Ø 35mm	Û	121750	£1,266.38





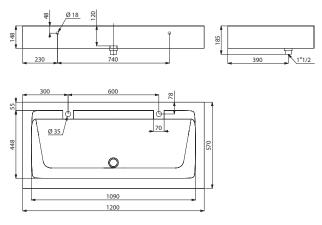
#### **MINERALCAST** wash trough

Wall-mounted - 2 or 3 services



- Wall-mounted wash trough, for 2 or 3 services.
- MINERALCAST: composite material consisting of natural minerals and polyester resin.
- Ideal for use in public and commercial places.
- Uniform, non-porous surface is easy to clean.
- One-piece cast washbasin, seam-free, for easy maintenance and better hygiene.
- Pleasant to the touch.
- Supplied with 11/2" waste. Without overflow.
- Supplied with fixing elements.
- White, RAL 9016.
- CE marked. Complies with European standard EN 14296.
- Weight: 64kg for double basin model; 90kg for triple basin model.
- MINERALCAST pedestals in anthracite also available, sold individually.
- 10-year warranty.

For taps see the DELABIE catalogue "Water Controls for Public and Commercial Places" (DOC 609UK).



454122

Wall-mounted MINERALCAST wash trough without tap holes			
2 services - L. 1,200mm		454120	£1,217.94
3 services - L. 1,800mm		454180	£1,592.50
Wall-mounted MINERALCAST wash trough with central tap holes Ø 35mm			
2 services - L. 1,200mm		454122	£1,294.52
3 services - L. 1,800mm		454182	£1,707.42
MINERALCAST pedestal (sold individually)			
H. 525mm - Anthracite		454001A	£231.55
H. 675mm - Anthracite		454010	£266.99

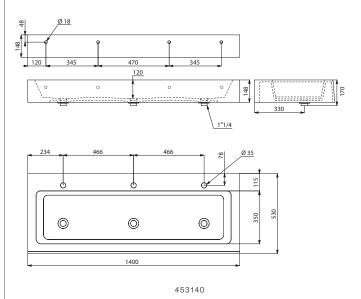
#### **MINERALCAST** wash trough

Wall-mounted - 3 services

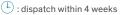


- · Wall-mounted wash trough, for 3 services.
- MINERALCAST: composite material consisting of natural minerals and polyester resin.
- Ideal for use in public and commercial places, especially schools.
- Uniform, non-porous surface is easy to clean.
- One-piece cast wash trough, seam-free, for easy maintenance and better hygiene.
- · Pleasant to the touch.
- With incline to prevent water pooling.
- Supplied with three 11/4" wastes. Without overflow.
- Supplied with fixing elements.
- CE marked. Complies with European standard EN 14296.
- Weight: 63kg.
- 10-year warranty.

For taps see the DELABIE catalogue "Water Controls for Public and Commercial Places" (DOC 609UK).



Wall-mounted MINERALCAST wash trough with central tap holes Ø 35mm 453140 £1,893.49 3 services - L. 1,400mm



#### **CANAL** wash trough

Wall-mounted - 1 to 5 services

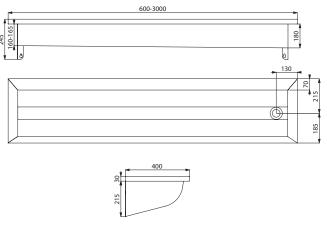


- Wall-mounted wash trough, for 1 5 services.
- Bacteriostatic 304 stainless steel.
- $\bullet \ \, \text{Stainless steel thickness: 0.8mm for the trough, 1.5mm for surround and fixing brackets.}$
- $\bullet \ \ \text{Easy to install: no joint concealers to install, lightweight wash trough.}$
- Taps can be installed wall-mounted or deck-mounted.
- Available with drainage on the right or left.
- $\bullet$  Supplied with  $11\!/\!\!2"$  waste. Without overflow.
- Supplied with fixing elements.
- CE marked. Complies with European standard EN 14296.
- Weight: 4.9kg for the 600mm model; 7.6kg for the 1,200mm model; 8.5kg for the 1,400mm model; 10.3kg for the 1,800mm model; 13kg for the 2,400mm model; 15.6kg for the 3,000mm model.
- Option to add a stainless steel splashback (see opposite).
- 10-year warranty.

For taps see the DELABIE catalogue "Water Controls for Public and Commercial Places" (DOC 609UK).

Wall-mounted CANAL wash trough - Drainage of	Wall-mounted CANAL wash trough - Drainage on the right			
Without tap holes				
Pol. satin 304 st. steel - 1 service - L. 600mm		120240	£404.09	
Pol. satin 304 st. steel - 2 services - L. 1,200mm		120250	£510.39	
Pol. satin 304 st. steel - 2-3 services - L. 1,400mm		120260	£564.11	
Pol. satin 304 st. steel - 3-4 services - L. 1,800mm		120280	£621.68	
Pol. satin 304 st. steel - 4 services - L. 2,400mm		120300	£773.32	
Pol. satin 304 st. steel - 5 services - L. 3,000mm		120310	£852.64	
With tap holes Ø 22mm				
Pol. satin 304 st. steel - 2 services - L. 1,200mm		121250	£510.39	
Pol. satin 304 st. steel - 3 services - L. 1,800mm	( <u>L</u> )	121280	£621.68	
Pol. satin 304 st. steel - 4 services - L. 2,400mm	( <u>L</u> )	121300	£773.32	
Wall-mounted CANAL wash trough - Drainage of	on th	e left		
Without tap holes				
Pol. satin 304 st. steel - 2 services - L. 1,200mm	( <u>L</u> )	122250	£510.39	
Pol. satin 304 st. steel - 3-4 services - L. 1,800mm	( <u>L</u> )	122280	£621.68	
Available on request: other lengths (600mm - 3,0	00m	m) and left drair	nage	

: dispatch within 4 weeks : stock item



120240/120250/120260/120280/120300/120310



#### Splashback for CANAL wash trough



- Bacteriostatic 304 stainless steel, stainless steel thickness 1.2mm.
- 10-year warranty.

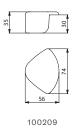


100240	£85.72
100250	£138.87
100260	£154.52
100280	£191.99
100300	£275.01
100310	£312.34
	100250 100260 100280 100300

#### **Protective corners for CANAL wash trough**



- Adhesive protective corners supplied with double-sided adhesive tape.
- Made from elastomer plastic.
- Sold in packs of 2.
- Grey, RAL 7015.
- 10-year warranty.



Protective corners for CANAL wash trough	100209	£37.10

: dispatch within 4 weeks : stock item



# WC pans

WALL-HUNG
41







FLOOR-STANDING 44







CLOSE COUPLED 46





TOILET SEATS & LIDS 47









#### S21 S standard WC pan and 700 S WC pan for people with reduced mobility


Wall-hung



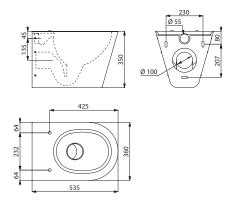
- Wall-hung WC pan.
- Available with 700mm elongated pan for improved comfort for people with reduced mobility (700 S).
- Compatible with all standard frame systems available on the market.
- Elegant and simple design.
- Bacteriostatic 304 stainless steel.
- Stainless steel thickness: 1.5mm.
- One-piece pressed WC bowl, seam-free for easy maintenance and better hygiene.
- WC bowl surface is polished with rounded edges for easy cleaning.
- Concealed perimetral flushing rim.
- Horizontal water inlet: Ø 55mm.
- Horizontal waste outlet: Ø 100mm.
- Water saving: works with 4L or more of water.
- Shrouded WC pan.
- Pre-drilled holes for fixing the toilet seat. Supplied with stainless steel blanking caps when installed without toilet seat.
- Quick and easy to install from the front thanks to a stainless steel mounting frame.
- Supplied with fixing plate and 6 theft prevention TORX security screws.
- CE marked. Complies with European standard EN 997 for 4L flush.
- Optional toilet seat with or without lid (see page 47).
- The S21 S WC pan can be ordered with black protective pads already fixed to the WC pan.
- Available for cross wall installation in service ducts (see page 70).
- Weight: 11kg for the S21 S model; 14.5kg for the 700 S model.
- 10-year warranty.

For flush valves see the DELABIE catalogue "Water Controls for Public and Commercial Places" (DOC 609UK).

Wall-hung S21 S WC pan			
Polished satin 304 stainless steel		110310	£966.95
With black protective pads fixed to WC pan	(L)	110310PAD	£1,085.90
Wall-hung 700 S WC pan for people with reduced mobility			
Polished satin 304 stainless steel		110710	£1,189.62







110310

110710



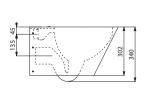
#### **BCN S WC pan**

Wall-hung

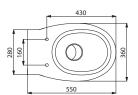


- Wall-hung WC pan.
- Compatible with all standard frame systems available on the market.
- Elegant and simple design.
- Bacteriostatic 304 stainless steel.
- Stainless steel thickness: 1.5mm.
- Dual finish is available: bright polished pan interior and polished satin exterior.
- One-piece pressed WC bowl, seam-free for easy maintenance and better hygiene.
- WC bowl surface is polished with rounded edges for easy cleaning.
- Concealed perimetral flushing rim.
- Horizontal water inlet: Ø 55mm.
- Horizontal waste outlet: Ø 100mm.
- Water saving: works with 4L or more of water.
- Pre-drilled holes for fixing the toilet seat. Supplied with stainless steel blanking caps when installed without toilet seat.
- Quick and easy to install from the front thanks to a stainless steel mounting frame.
- Supplied with fixing plate and 6 theft prevention TORX security screws.
- CE marked. Complies with European standard EN 997 for 4L flush.
- Optional toilet seat with lid (see page 47).
- Weight: 12kg.
- 10-year warranty.

For flush valves see the DELABIE catalogue "Water Controls for Public and Commercial Places" (DOC 609UK).







110110/110112

Wall-hung BCN S WC pan			
Polished satin 304 stainless steel		110110	£831.46
Dual finish 304 stainless steel	<u>(1)</u>	110112	£1,010.54





#### S21 P standard WC pan and 700 P WC pan for people with reduced mobility

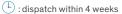
Floor-standing



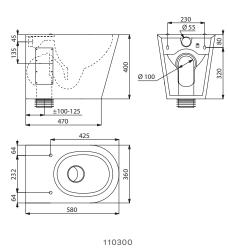
- Floor-standing WC pan.
- Available with 700mm elongated pan for better comfort for people with reduced mobility (700 P).
- Elegant and simple design.
- Bacteriostatic 304 stainless steel.
- Stainless steel thickness: 1.5mm.
- One-piece pressed WC bowl, seam-free for easy maintenance and better hygiene.
- WC bowl surface is polished with rounded edges for easy cleaning.
- Concealed perimetral flushing rim.
- Horizontal water inlet: Ø 55mm.
- Horizontal or vertical waste outlet: Ø 100mm. Supplied with PVC pipe.
- Water saving: works with 4L or more of water.
- Pre-drilled holes for fixing the toilet seat. Supplied with stainless steel blanking caps when installed without toilet seat.
- Quick and easy to install: 2 access panels with theft prevention TORX security screws.
- CE marked. Complies with European standard EN 997 for 4L flush.
- Optional toilet seat with or without lid (see page 47).
- Available for cross wall installation in service ducts (see page 70).
- Weight: 14kg for the S21 P model; 15kg for the 700 P model.
- 10-year warranty.

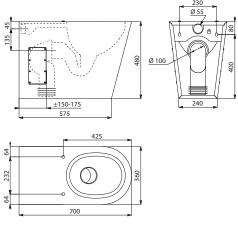
For flush valves see the DELABIE catalogue "Water Controls for Public and Commercial Places" (DOC 609UK).











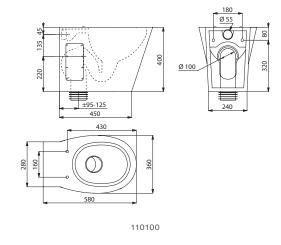
#### **BCN P WC pan**

#### Floor-standing



- Floor-standing WC pan.
- Elegant and simple design.
- Bacteriostatic 304 stainless steel.
- Stainless steel thickness: 1.5mm.
- One-piece pressed WC bowl, seam-free for easy maintenance and better hygiene.
- WC bowl surface is polished with rounded edges for easy cleaning.
- Concealed perimetral flushing rim.
- Horizontal water inlet: Ø 55mm.
- Horizontal or vertical waste outlet: Ø 100mm. Supplied with PVC pipe.
- Water saving: works with 4L or more of water.
- Pre-drilled holes for fixing the toilet seat. Supplied with stainless steel blanking caps when installed without toilet seat.
- Quick and easy to install: 2 access panels with theft prevention TORX security screws.
- CE marked. Complies with European standard EN 997 for 4L flush.
- Optional toilet seat with lid (see page 47).
- Weight: 12kg.
- 10-year warranty.

For flush valves see the DELABIE catalogue "Water Controls for Public and Commercial Places" (DOC 609UK).



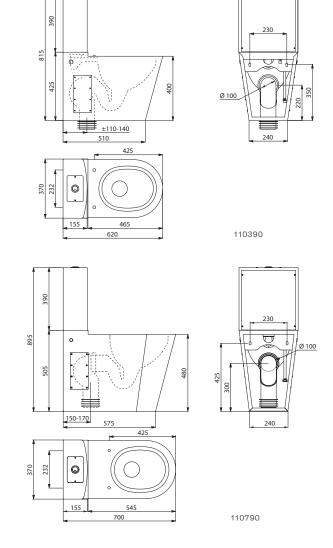
Floor-standing BCN P WC pan Polished satin 304 stainless steel 110100

£978.57

### MONOBLOCO S21 standard WC pan and MONOBLOCO 700 PMR WC pan for people with reduced mobility With cistern



- Floor-standing WC pan with dual flush cistern 3L/6L.
- Available with 700mm elongated pan for better comfort for people with reduced mobility (700 PMR).
- Bacteriostatic 304 stainless steel. Stainless steel thickness: 1.5mm.
- One-piece pressed WC bowl, seam-free for better hygiene.
- $\bullet$  WC bowl surface is polished with rounded edges for easy cleaning.
- Concealed perimetral flushing rim. Water supply can be recessed from below or exposed from the side (right/left).
- Recessed horizontal or vertical waste outlet. Supplied with PVC pipe.
- Pre-drilled holes for fixing the toilet seat. Supplied with stainless steel blanking caps when installed without toilet seat.
- Quick to install: 2 access panels with theft prevention TORX security screws.
- CE marked. Complies with European standard EN 997 for 4L flush.
- Optional toilet seat with or without lid (see opposite).
- $\bullet$  Weight: 21kg for the S21 model; 22kg for the 700 PMR model.
- 10-year warranty.



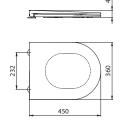
MONOBLOCO S21 close coupled WC pan			
Polished satin 304 stainless steel		110390	£1,396.84
MONOBLOCO 700 PMR close coupled WC parton people with reduced mobility	ın		
Polished satin 304 stainless steel		110790	£1,483.82
(L): dispatch within 4 weeks (S): stock item	1		

#### Toilet seat for S21 WC model

With lid



- Toilet seat with lid.
- Made from Duroplast.
- With 304 stainless steel hinges.
- Slimline design.
- For S21 WC models.
- Supplied with fixing elements.
- 10-year warranty.



102819/102839

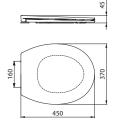
S21 toilet seat with lid		
Black - Slimline design - Duroplast	102819	£63.96
Grey - Slimline design - Duroplast	102839	£63.96

#### **Toilet seat for BCN WC model**

With lid



- Toilet seat with lid.
- Made from Duroplast.
- With 304 stainless steel hinges.
- Slimline design.
- For BCN WC models.
- Supplied with fixing elements.
- 10-year warranty.



102419

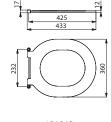
BCN toilet seat with lid	1	102419	£63.96
Black - Slimline design - Duroplast		102419	203.90

#### Toilet seat for S21/700 WC models

Vandal-resistant - Without lid



- Toilet seat without lid.
- Polyethylene vandal-resistant model is easy to clean.
- With 304 stainless steel hinges.
- For S21 and 700 WC models.
- Supplied with fixing elements.
- 10-year warranty.



101619

S21/700 toilet seat without lid Black - Polyethylene	101619	£127.92







## Urinals

INDIVIDUAL URINALS 51





URINAL DIVIDERS 54







RECESSED AND FLOOR-STANDING TROUGH URINALS **56** 









WALL-HUNG TROUGH URINALS 58





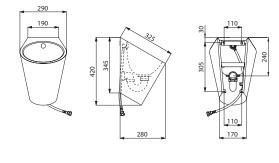
#### **FINO** urinal

#### Rimless



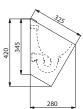
- Wall-hung individual rimless urinal.
- Compatible with all standard frame systems on the market.
- Bacteriostatic 304 stainless steel. Stainless steel thickness: 1.2mm.
- Rear (recessed) or top (exposed) water inlet.
- $\bullet$  Recessed or exposed waste outlet. Concealed trap.
- Quick and easy to install from the front thanks to a stainless steel mounting frame.
- Supplied with a 1½" P trap. Supplied with fixing elements.
  CE marked. Complies with European standard EN 13407 for 2L flush.
- Weight: 3.5kg.
- 10-year warranty.

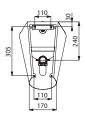
For valves, see recommendations for individual urinals on page 59.



135710







135110

Wall-hung FINO urinal		
Recessed water inlet		
Polished satin 304 stainless steel	135710	£441.45
Exposed water inlet		
Polished satin 304 stainless steel	135110	£441.45
Neck tube	757135	£49.29







#### **DELTA** urinal

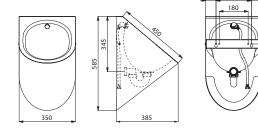
#### Rimless



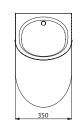


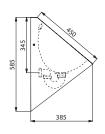
- Wall-hung individual rimless urinal.
- Compatible with all standard frame systems on the market.
- Bacteriostatic 304 stainless steel. Stainless steel thickness: 1.2mm.
- Dual finish is available: bright polished pan interior and polished satin exterior.
- Rear (recessed) or top (exposed) water inlet.
- Recessed or exposed waste outlet. Concealed trap.
- Quick and easy to install from the front thanks to a stainless steel mounting frame.
- Supplied with 11/2" P trap, fixing elements and theft prevention TORX security screws.
- CE marked. Complies with European standard EN 13407 for 2L flush.
- Available for cross wall installation in service ducts (see page 76).
- Weight: 7.5kg.
- 10-year warranty.

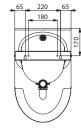
For valves, see recommendations for individual urinals on page 59.



134770/134772





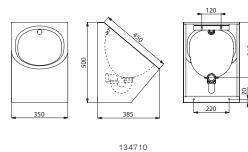


134170

Wall-hung DELTA urinal			
Recessed water inlet			
Polished satin 304 stainless steel		134770	£606.20
Dual finish 304 stainless steel	( <u>L</u> )	134772	£727.47
Exposed water inlet			
Polished satin 304 st. steel - Recessed water outlet		134170	£606.20
Polished satin 304 stainless steel Exposed or recessed water outlet	1	134710	£606.20
Neck tube		757162	£61.37








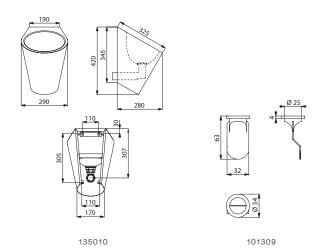
#### **FINO WF urinal**

Waterless



- Wall-hung individual waterless urinal.
- Compatible with all standard frame systems on the market.
- Bacteriostatic 304 stainless steel. Stainless steel thickness: 1.2mm.
- Horizontal waste outlet.
- Quick and easy to install from the front thanks to a stainless steel mounting frame.
- 11/2" waste outlet.
- Supplied with a silicone membrane, to prevent bad smells, and with fixing elements.
- Weight: 3.5kg.
- 10-year warranty.

Waterless urinals should be rinsed every 2 hours to prevent bad smells and blockages in the pipework.



Wall-hung FINO WF urinal - Waterless		
Polished satin 304 stainless steel	135010	£468.10
Silicone membrane	101309	£52.72

: dispatch within 4 weeks

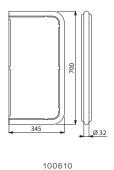


#### **TU** divider

Wall-hung



- Wall-hung urinal divider.
- Bacteriostatic 304 stainless steel.
- Stainless steel thickness: 1.5mm.
- Smooth surface and rounded edges.
- Supplied with fixing elements and theft prevention TORX security screws.
- Weight: 6.2kg.
- 10-year warranty.



Wall-hung TU urinal divider
Polished satin 304 st. steel - Height 700mm

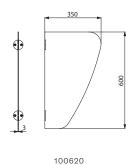
100610
£313.03

#### **AZA** divider

Wall-hung



- Wall-hung urinal divider.Bacteriostatic 304 stainless steel.
- Stainless steel thickness: 3mm.
- Smooth surface and rounded edges.
- Supplied with fixing elements and theft prevention TORX security screws.
- Weight: 4kg.
- 10-year warranty.



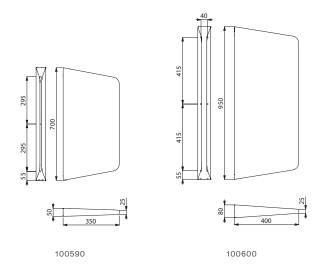
Wall-hung AZA urinal divider	100620	£228.04
Polished satin 304 st. steel - Height 600mm	100620	£228.04

#### LISO and LISO XL dividers

Wall-hung



- Wall-hung urinal divider.Bacteriostatic 304 stainless steel.
- Stainless steel thickness: 1.5mm.
- Smooth surface and rounded edges.
- Concealed fixings.
- Supplied with fixing elements.
- Weight: 8kg for the LISO model; 13kg for the LISO XL model.
- 10-year warranty.



Wall-hung LISO and LISO XL urinal dividers		
Polished satin 304 stainless steel - Height 700mm	100590	£498.54
Polished satin 304 stainless steel - Height 950mm	100600	£558.06



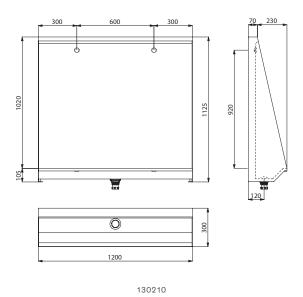
#### L urinal

Recessed - 1 to 3 services



- Trough urinal for recessing in the floor.
- Bacteriostatic 304 stainless steel. Stainless steel thickness: 1.2mm.
- Rear water inlet.
- Supplied with 1 stainless steel rinser and 1 flexible hose for the 600mm model; 2 stainless steel rinsers and 2 flexible hoses for the 1,200mm model; 3 stainless steel rinsers and 3 flexible hoses for the 1,800mm model.
- Water saving: optimal rinsing with 0.1 L/Sec. per service i.e. 0.3L per use.
- · Central drainage.
- Waste outlet 1½". Supplied with waste and integrated trap (ref. 785000).
- Weight: 16.8kg for the 600mm model; 25.4kg for the 1,200mm model; 34kg for the 1,800mm model.
- 10-year warranty.

For valves, see recommendations for trough urinals on page 59.



L urinal - Rear water inlet		
Polished satin 304 st. steel - 1 service - L. 600mm	130200	£844.24
Polished satin 304 st. steel - 2 services - L. 1,200mm	130210	£1,171.58
Polished satin 304 st. steel - 3 services - L. 1,800mm	130220	£1,575.20
Available on request: other lengths (600mm 0.400mm	2)	

: dispatch within 4 weeks : stock item

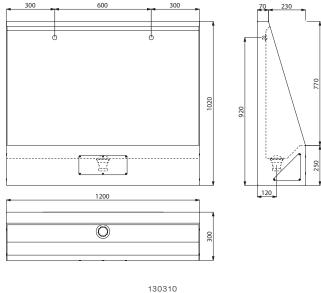
#### LP urinal

#### Floor-standing - 1 to 3 services




- Floor-standing trough urinal.
- Bacteriostatic 304 stainless steel. Stainless steel thickness: 1.2mm.
- Rear water inlet.
- Supplied with 1 stainless steel rinser and 1 flexible hose for the 600mm model; 2 stainless steel rinsers and 2 flexible hoses for the 1,200mm model; 3 stainless steel rinsers and 3 flexible hoses for the 1,800mm model.
- Water saving: optimal rinsing with 0.1 L/Sec. per service i.e. 0.3L per use.
- · Central drainage.
- Waste outlet 1½". Supplied with waste and integrated trap (ref. 785000).
- Easy to install and maintain thanks to access panels with theft prevention TORX security screws.
- Weight: 15.2kg for the 600mm model; 24.2kg for the 1,200mm model; 33.5kg for the 1,800mm model.
- 10-year warranty.

For valves, see recommendations for trough urinals on page 59.



LP urinal - Rear water inlet		
Polished satin 304 st. steel - 1 service - L. 600mm	130300	£895.42
Polished satin 304 st. steel - 2 services - L. 1,200mm	130310	£1,279.47
Polished satin 304 st. steel - 3 services - L. 1,800mm	130320	£1,598.94
Available on request: other lengths (600mm - 2,400mm	1)	





#### **DELABIE** / Wall-hung trough urinals

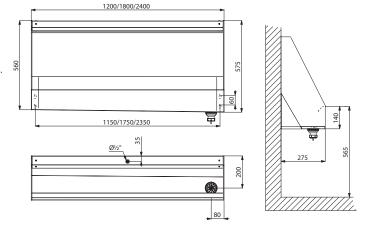
#### **Trough urinal**

Wall-hung - 2 to 4 services



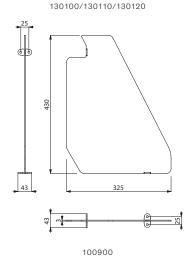
- Wall-hung trough urinal.
- Bacteriostatic 304 stainless steel. Stainless steel thickness: 1.2mm.
- Top water inlet F1/2".
- Supplied with 1 stainless steel spreader (perforated horizontal pipe) for optimum rinsing of urinal surface.
- $\bullet$  Water saving: optimal rinsing with 0.1 L/Sec. per service i.e. 0.3L per use.
- Drainage on the right.
- Waste outlet 11/2".
- Supplied with fixing elements.
- $\bullet$  Weight: 17.5kg for the 1,200mm model; 24.8kg for the 1,800mm model; 32.1kg for the 2,400mm model.
- Possible to add one or more bacteriostatic 304 stainless steel dividers. Fix directly onto the urinal in the desired location.
- Installation advice: if you wish to install 2 urinals side-by-side, we recommend ordering one urinal with drainage on the left and one urinal with drainage on the right.
- 10-year warranty.

For valves, see the recommendations for trough urinals opposite.





(L): dispatch within 4 weeks (E): stock item



			TIM	TIME FLOW VALVES ELECTRONIC VALVES		TIME FLOW VALVES		.VES
Model	Reference	Connection	Classic TEMPOSTOP	Soft-touch TEMPOSOFT TEMPOFLUX	+ Tube	TEMPOMATIC battery- operated	TEMPOMATIC mains	+ Tube
FINO	135710	recessed	-	778BOX +778700	757430	430PBOX + 430006	430SBOX + 430000	757430
FINO	135710BK	recessed	-	-	-	430PBOX + 430036	430SBOX + 430030	757430
FINO	135110	in-line	777000	777800	757135	479410	-	757135
FINO	135110	angled	778000	778800 or 778759	757135 -	479413	-	-
DELTA	134770 164770	recessed	-	778BOX + 778700	757430	430PBOX + 430006	430SBOX + 430000	757430
DELTA	134170	in-line	777000	777800	757162	479410	-	757162
DELTA	134170	angled	778000	778800 or 778757	757162 -	479414	-	-
L trough	130200 130210 130220	recessed	-	778BOX +778700	757430	430PBOX + 430006	430SBOX + 430000	757430
LP trough	130300 130310 130320	recessed	-	778BOX +778700	757430	430PBOX + 430006	430SBOX + 430000	757430
Wall-hung trough urinal	130100 130110 130120	exposed	-	-	-	-	487620	-





# **Shower trays**

700 x 700 **62** 



800 X 800 **62** 



PMR **63** 



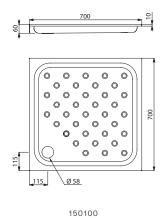
#### Shower tray 700 × 700

Recessed



- Recessed shower tray.
- Bacteriostatic 304 stainless steel.
- Stainless steel thickness: 1.2mm.
- One-piece pressed shower tray, seam-free for easy maintenance and better hygiene.
- Rounded internal corners for improved safety in the shower.
- Drainage slope.
- Supplied with 11/2" waste.
- Non-slip surface.
- CE marked. Complies with European standard EN 14527.
- Weight: 5.5kg.
- 10-year warranty.

For shower controls see the DELABIE catalogue "Water Controls for Public and Commercial Places" (DOC 609UK).



#### Recessed shower tray - 700 × 700mm 150100 £255.83 Polished satin 304 stainless steel - Depth 60mm

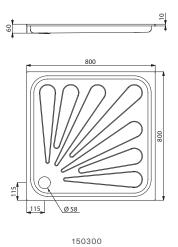
Shower tray 800 × 800

Recessed



- Recessed shower tray.
- Bacteriostatic 304 stainless steel.
- Stainless steel thickness: 1.2mm.
- One-piece pressed shower tray, seam-free for easy maintenance and better hygiene.
- Rounded internal corners for improved safety in the shower.
- Drainage slope.
- Supplied with 11/2" waste.
- Non-slip surface.
- CE marked. Complies with European standard EN 14527.
- Weight: 7kg.
- 10-year warranty.

For shower controls see the DELABIE catalogue "Water Controls for Public and Commercial Places" (DOC 609UK).



Recessed shower tray - 800 × 800mm		
Polished satin 304 stainless steel - Depth 60mm	150300	£314.45

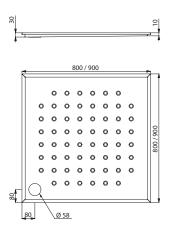
#### **PMR** shower tray

Recessed



- Recessed shower tray.
- Suitable for people with reduced mobility: slimline shower tray.
- Bacteriostatic 304 stainless steel.
- Stainless steel thickness: 1.5mm.
- Drainage slope.
- Supplied with 11/2" waste.
- Non-slip surface.
- CE marked. Complies with European standard EN 14527.
- Weight: 8.5kg for the 800 × 800mm model; 9.5kg for the 900 × 900mm model.
- 10-year warranty.

For shower controls see the DELABIE catalogue "Water Controls for Public and Commercial Places" (DOC 609UK).



150500/150600

Recessed PMR shower tray			
Polished satin 304 stainless steel 800 × 800mm - Depth 30mm	0	150500	£473.30
Polished satin 304 stainless steel 800 × 800mm - Depth 30mm		150600	£537.26





## **Secure sector**

WASHBASINS **66** 









WASHBASINS WITH INTEGRATED TAPS







WC PANS SQUAT WC PANS 70









WASHBASIN AND WC COMBINATIONS 73





URINALS 76





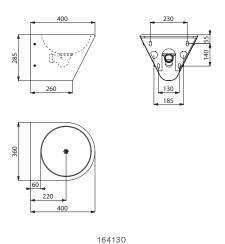
#### **BOB HD hand washbasin**

Wall-mounted with concealed drainage



- Wall-mounted hand washbasin.
- · Basin internal diameter: 310mm.
- Bacteriostatic 304 stainless steel.
- Stainless steel thickness: 1.2mm.
- Rounded edges prevent injury.
- Vandal-resistant: shrouded basin, concealed trap, and reinforced mounting frame.
- Quick and easy to install from the front thanks to a stainless steel mounting frame.
- Supplied with 11/2" waste and trap.
- Without overflow.
- Supplied with fixing elements.
- CE marked. Complies with European standard EN 14688.
- Weight: 5.5 kg.
- 10-year warranty.

For taps see the DELABIE catalogue "Water Controls for Public and Commercial Places" (DOC 609UK).



Wall-mounted BOB HD hand washbasin
Polished satin 304 st. steel - Without tap hole

£462.33

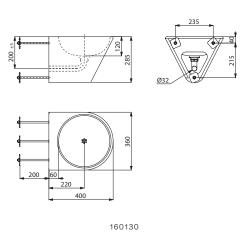
#### **BOB TC hand washbasin**

Wall-mounted with concealed drainage



- Wall-mounted hand washbasin, cross wall installation for service ducts.
- Basin internal diameter: 310mm.
- Bacteriostatic 304 stainless steel.
- Stainless steel thickness: 1.2mm.
- · Rounded edges prevent injury.
- Vandal-resistant: shrouded basin, concealed trap.
- 200mm threaded rod can be cut to size (other lengths available on request).
- Recessed horizontal waste outlet Ø 32mm.
- Flat perforated waste, without screws: easy to clean and vandal-resistant.
- · Without overflow.
- Supplied with fixing elements.
- CE marked. Complies with European standard EN 14688.
- Weight: 5.5 kg.
- 10-year warranty.

For taps see the DELABIE catalogue "Water Controls for Public and Commercial Places" (DOC 609UK).



Wall-mounted BOB TC hand washbasin
Polished satin 304 st. steel - Without tap hole

160130
£462.33

# SECLIBE SECTO

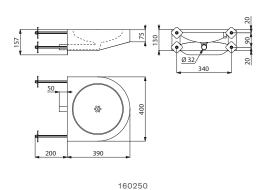
#### PMR XS TC hand washbasin

Wall-mounted for disabled people



- Wall-mounted hand washbasin, cross wall installation for service ducts.
- · Basin internal diameter: 310mm.
- Bacteriostatic 304 stainless steel.
- Stainless steel thickness: 1.2mm.
- · Rounded edges prevent injury.
- Vandal-resistant: shrouded basin, concealed trap.
- 200mm threaded rod can be cut to size (other lengths available on request).
- Recessed horizontal waste outlet Ø 32mm.
- Flat perforated waste, without screws: easy to clean and vandal-resistant.
- · Without overflow.
- Supplied with fixing elements.
- CE marked. Complies with European standard EN 14688.
- Weight: 4.5kg.
- 10-year warranty.

For taps see the DELABIE catalogue "Water Controls for Public and Commercial Places" (DOC 609UK).



Wall-mounted PMR XS TC hand washbasin	160250	£410.76
Poliched eatin 304 et etgal - Without tan hala	100250	£410.76

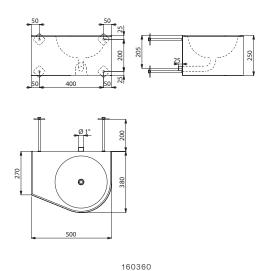
#### **DUO S TC washbasin**

Wall-mounted with concealed drainage

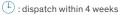


- Wall-mounted hand washbasin, cross wall installation for service ducts.
- Integrated countertop.
- 2 models available: right hand basin or left hand basin.
- Basin internal diameter: 310mm.
- Bacteriostatic 304 stainless steel.
- Stainless steel thickness: 1.2mm.
- Rounded edges prevent injury.
- Vandal-resistant: shrouded basin, concealed trap.
- 200mm threaded rod can be cut to size (other lengths available on request).
- Recessed horizontal waste outlet Ø 1".
- Flat perforated waste, without screws: easy to clean and vandal-resistant.
- Without overflow.
- Supplied with fixing elements.
- CE marked. Complies with European standard EN 14688.
- Weight: 8.5kg.
- 10-year warranty.

For taps see the DELABIE catalogue "Water Controls for Public and Commercial Places" (DOC 609UK).



Wall-mounted DUO S TC washbasin without tap hole				
Polished satin 304 st. steel - Right hand basin	(L)	160360	£532.60	
Polished satin 304 st. steel - Left hand basin	(L)	160370	£532.60	



#### **COMMISSARIAT** hand washbasin

Recessed



- Recessed hand washbasin, cross wall installation for service ducts.
- Interior basin dimensions: 290 × 290 × 350mm.
- Bacteriostatic 304 stainless steel.
- Stainless steel thickness: 2mm.
- Rounded edges prevent injury.
- Suitable for prisons, police stations, etc.
- Vandal-resistant: water inlet and outlet cannot be accessed by user.
- Supplied without water controls.
- Recommended electronic control: ref. 447100.
- Weight: 12.5kg.
- 10-year warranty.

# 3/8" 1-12 1,5m 290 336 290 3/8" 1,5m 290 447100

Recessed COMMISSARIAT hand washbasin			
Polished satin 304 stainless steel	(L)	160330	£561.39
TEMPOMATIC electronic valve		447100	£479.16

#### : dispatch within 4 weeks

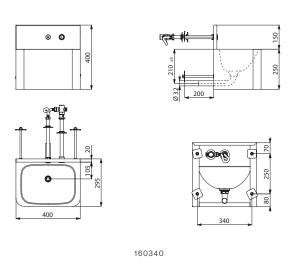


#### **TEK TC washbasin**

Concealed drainage and integrated tap



- Wall-mounted washbasin, cross wall installation for service ducts.
- Bacteriostatic 304 stainless steel.
- Stainless steel thickness: 1.2mm.
- Rounded edges prevent injury.
- Vandal-resistant: shrouded basin, concealed trap.
- 200mm threaded rod can be cut to size (other lengths available on request).
- Supplied with 1 time flow tap: stainless steel tamperproof push-button and anti-blocking system, 7-second time flow.
- Recessed horizontal waste outlet Ø 32mm.
- Flat perforated waste, without screws: easy to clean and vandal-resistant.
- Without overflow.
- Supplied with fixing elements.
- CE marked. Complies with European standard EN 14688.
- Weight: 9kg.
- 10-year warranty.



Wall-mtd TEK TC washbasin with integrated tap		
Polished satin 304 stainless steel	O	

160340

£964.02

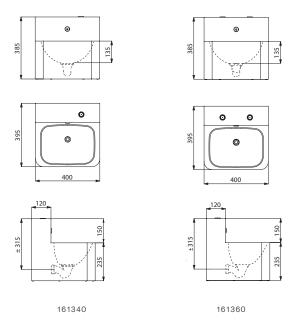
# TOES HALIDES

#### **TEK washbasins**

Concealed drainage and integrated tap



- Wall-mounted washbasin.
- · Bacteriostatic 304 stainless steel.
- Stainless steel thickness: 1.2mm
- Rounded edges prevent injury.
- Vandal-resistant: shrouded basin, concealed trap.
- Supplied with 1 time flow tap: stainless steel tamperproof push-button and anti-blocking system, 7-second time flow.
- Available with 2 buttons cold/mixed water.
- $\bullet\,$  Flat perforated waste, without screws: easy to clean and vandal-resistant.
- Without overflow.
- Supplied with trap.
- Supplied with fixing elements.
- CE marked. Complies with European standard EN 14688.
- Weight: 8.6kg.
- 10-year warranty.




Wall-mounted TEK washbasin - Polished satin 304 stainless steel				
With integrated tap	(L)	161340	£997.73	
With integrated tap and 2 buttons cold/mixed water	( <u>1</u> )	161360	£1,407.07	

#### **TEK washbasin**


Concealed drainage and integrated electronic tap



- Wall-mounted washbasin.
- Bacteriostatic 304 stainless steel.
- Stainless steel thickness: 1.2mm.
- Rounded edges prevent injury.
- Vandal-resistant: shrouded basin, concealed trap.
- Supplied with 1 electronic tap: flow rate pre-set at 3 lpm, infrared presence detection, adjustable duty flush, 230/12V mains supply.
- Flat perforated waste, without screws: easy to clean and vandal-resistant.
- Without overflow.
- Supplied with trap.
- Supplied with fixing elements.
- CE marked. Complies with European standard EN 14688.
- Weight: 8.3kg.
- 10-year warranty.



Wall-mtd TEK washbasin, integ. electronic tap Polished satin 304 stainless steel	( <u>L</u> )	161440	£1,375.10



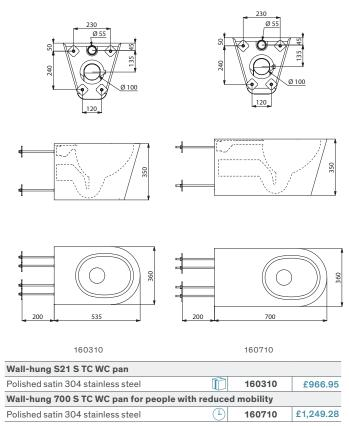
#### S21 S TC and 700 S TC WC pans

Wall-hung



- Wall-hung WC pan, cross wall installation for service ducts.
- Available with 700mm elongated pan for improved comfort for people with reduced mobility (700 S TC).
- Bacteriostatic 304 stainless steel. Stainless steel thickness: 1.5mm.
- One-piece, pressed WC bowl, seam-free for easy maintenance and better hygiene.
- WC bowl surface is polished with rounded edges for easy cleaning.
- Concealed perimetral flushing rim.
- Horizontal water inlet: Ø 55mm.
- Horizontal waste outlet: Ø 100mm.
- Water saving: works with 4L or more of water.
- 200mm threaded rod can be cut to size (other lengths available on request).
- Shrouded WC pan.
- CE marked. Complies with European standard EN 997 for 4L flush.
- Weight: 11kg for the S21 S TC model; 16.5kg for the 700 S TC model.
- 10-year warranty.

For flush valves see the DELABIE catalogue "Water Controls for Public and Commercial Places" (DOC 609UK).



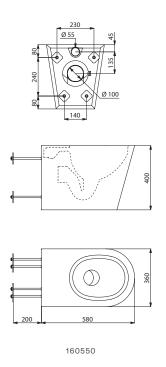
#### S21 P TC WC pan

Floor-standing



- Floor-standing WC pan, cross wall installation for service ducts.
- Bacteriostatic 304 stainless steel.
- Stainless steel thickness: 1.5mm.
- One-piece, pressed WC bowl, seam-free for easy maintenance and better hygiene.
- WC bowl surface is polished with rounded edges for easy cleaning.
- Concealed perimetral flushing rim.
- Horizontal water inlet: Ø 55mm.
- Horizontal waste outlet: Ø 100mm.
- Water saving: works with 4L or more of water.
- 200mm threaded rod can be cut to size (other lengths available on request).
- CE marked. Complies with European standard EN 997 for 4L flush.
- Weight: 13.5kg.
- 10-year warranty.

For flush valves see the DELABIE catalogue "Water Controls for Public and Commercial Places" (DOC 609UK).



Floor-standing S21 P TC WC pan Polished satin 304 stainless steel		160550	£1,016.94
--	--	--------	-----------

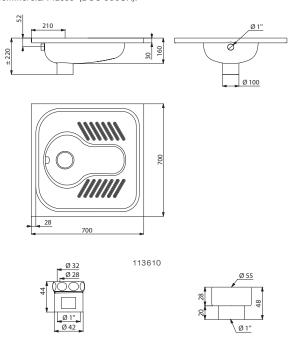
### SHA 700 squat WC pan

Recessed



- Floor-recessed squat WC pan.
- Bacteriostatic 304 stainless steel.
- Stainless steel thickness 1.2mm.
- One-piece pressed WC bowl, seam-free for easy maintenance and better hygiene.
- Bowl shape suitable for male and female use.
- Non-slip foot area.
- Waste outlet: Ø 100mm.
- Flushing system with one 304 stainless steel spreader.
- Supplied with stainless steel trap welded to squat WC pan (depending on the model).
- Weight: 6kg for the model without a trap; 8kg for the model with a trap.
- 10-year warranty.

For flush valves see the DELABIE catalogue "Water Controls for Public and Commercial Places" (DOC 609UK).



Recessed SHA 700 squat WC pan - 1 spreade	r		
Polished satin 304 stainless steel - Without trap		113610	£450.41
Polished satin 304 stainless steel - With trap		113620	£626.02
Flush tube adaptor			
Ø 28-32mm for direct flush		827032	£29.20
Ø 55mm for cistern flush		100569	£46.95

100569

827032

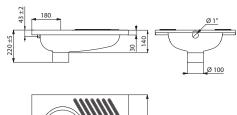
### SHA XS squat WC pan

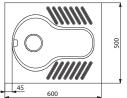
Recessed



- Floor-recessed squat WC pan.
- Bacteriostatic 304 stainless steel.
- Stainless steel thickness 1.2mm.
- One-piece pressed WC bowl, seam-free for easy maintenance and better hygiene.
- Bowl shape suitable for male and female use.
- Non-slip foot area.
- Waste outlet: Ø 100mm.
- Flushing system with one 304 stainless steel spreader.
- Supplied with stainless steel trap welded to squat WC pan (depending on the model).
- Weight: 5kg for the model without a trap; 7kg for the model with a trap.
- 10-year warranty.

For flush valves see the DELABIE catalogue "Water Controls for Public and Commercial Places" (DOC 609UK).



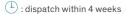


113710



827032

Recessed SHA XS squat WC pan - 1 spreader			
Polished satin 304 stainless steel - Without trap		113710	£351.26
Polished satin 304 stainless steel - With trap		113720	£526.90
Flush tube adaptor			
Ø 28-32mm for direct flush		827032	£29.20
NB: the Ø55mm flush tube adaptor is not suitable	for the	SHA XS squat	WC pan



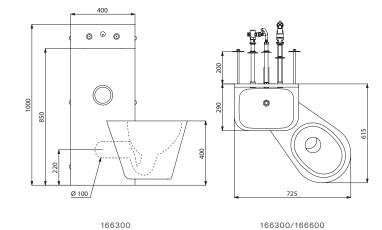


### **KOMPACT TC combi**

Cross wall installation for service ducts (TC)



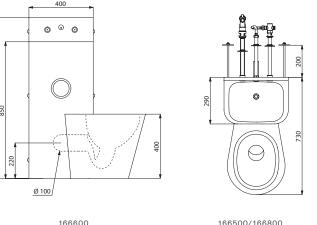
- Combination unit: washbasin and WC pan (hung or floor-standing) with recessed toilet roll holder.
- Service duct installation (cross wall).
- Bacteriostatic 304 stainless steel.
- Stainless steel unit thickness: 2mm.
- Rounded corners and edges for improved safety.
- · Smooth surface for easy cleaning.
- Suitable for prisons, police stations, etc.
- WC pan is completely welded to washbasin, no screws: makes cleaning easier and prevents concealment of objects.
- Available with WC pan on the right, left or central to the unit.
- Washbasin equipped with time flow tap: stainless steel tamperproof push-button and anti-blocking system, 7-second time flow, M½".
- WC equipped with time flow flush valve, 7-second time flow, M3/4".
- Water inlet: washbasin M1/2", WC M3/4".
- Recessed horizontal water outlet: Ø 100mm.
- 200mm threaded rod can be cut to size (other lengths available on request).
- Weight: 30 kg.
- 10-year warranty.



KOMPACT TC combi - Service duct installation (cross wall)				
Wall-hung WC				
Polished satin 304 st. steel - Right hand WC pan	( <u>L</u> )	166300	£2,801.97	
Polished satin 304 st. steel - Left hand WC pan	Ŀ	166400	£2,801.97	
Polished satin 304 st. steel - Central WC pan	(L)	166500	£2,801.97	
Floor-standing WC				
Polished satin 304 st. steel - Right hand WC pan	( <u>L</u> )	166600	£2,801.97	
Polished satin 304 st. steel - Left hand WC pan	(L)	166700	£2,801.97	
Polished satin 304 st. steel - Central WC pan	(L)	166800	£2,801.97	

L : dispatch within 4 weeks





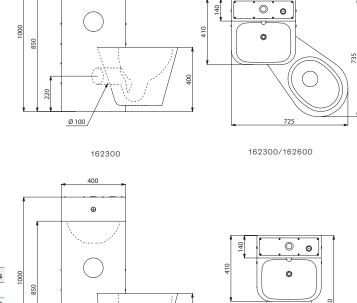
166500/166800

### **KOMPACT** combi with cistern

Wall-mounted installation with access panels



- Combination unit: washbasin and WC pan (hung or floor-standing), with cistern and recessed toilet roll holder.
- Wall-mounted installation with 3 access panels, 2 on the sides and 1 on the top, with theft prevention TORX security screws.
- Bacteriostatic 304 stainless steel.
- Stainless steel unit thickness: 2mm.
- Rounded corners and edges for improved safety.
- Smooth surface for easy cleaning.
- Suitable for prisons, police stations, etc.
- WC pan is completely welded to washbasin, no screws: makes cleaning easier and prevents concealment of objects.
- Available with WC pan on the right, left or central to the unit.
- Washbasin equipped with time flow tap: stainless steel tamperproof push-button and anti-blocking system, 7-second time flow, M½".
- WC fitted with 6-litre cistern.
- Water inlet: washbasin M½", WC M¾".
- Recessed horizontal water outlet: Ø 100mm.
- Supplied with washbasin trap.
- Easy to install: only one water outlet for both washbasin and WC, water inlet and outlet already connected.
- Weight: 36kg.
- 10-year warranty.



162500/162800

0

162600

KOMPACT combi with cistern - Wall-mounted i	instal	lation with ac	cess panels
Hung WC pan			
Polished satin 304 st. steel - Right hand WC pan	( <u>1</u> )	162300	£2,801.97
Polished satin 304 st. steel - Left hand WC pan	( <u>L</u> )	162400	£2,801.97
Polished satin 304 st. steel - Central WC pan	( <u>l</u> )	162500	£2,801.97
Floor-standing WC pan			
Polished satin 304 st. steel - Right hand WC pan	( <u>L</u> )	162600	£2,801.97
Polished satin 304 st. steel - Left hand WC pan	( <u>L</u> )	162700	£2,801.97
Polished satin 304 st. steel - Central WC pan	( <del>1</del> )	162800	£2,801.97

: dispatch within 4 weeks



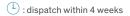
### **KOMPACT** combi

Wall-mounted installation with access panels

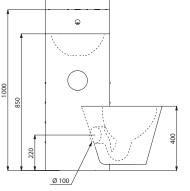


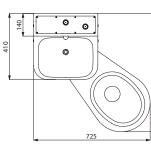
- Combination unit: washbasin and WC pan (hung or floor-standing) with recessed toilet roll holder.
- Wall-mounted installation with 3 access panels, 2 on the sides and 1 on the top, with theft prevention TORX security screws.
- Bacteriostatic 304 stainless steel. Stainless steel unit thickness: 2mm.
- Rounded corners and edges for improved safety.
- Smooth surface for easy cleaning.
- Suitable for prisons, police stations, etc.
- WC pan is completely welded to washbasin, no screws: makes cleaning easier and prevents concealment of objects.
- Available with WC pan on the right, left or central to the unit.
- $\hbox{$^\bullet$ Washbasin equipped with time flow tap: stainless steel tamper$  $proof push-button and anti-blocking system, 7-second time flow, M1/2". } \\$
- Available with 2 buttons: cold water/mixed water.
- WC equipped with time flow flush valve, 7-second time flow, M3/4".
- Water inlet: washbasin M½", WC M¾".
- Recessed horizontal water outlet: Ø 100mm.
- Supplied with washbasin trap.
- Easy to install: only one water outlet for both washbasin and WC, water inlet and outlet already connected.

Weight: 36kg. 10-year warranty.				
KOMPACT combi - Wall-mounted installation	with a	ccess panels		
Hung WC pan				
Polished satin 304 st. steel - Right hand WC pan	(L)	160300	£2,801.97	
Polished satin 304 st. steel - Left hand WC pan	(L)	160400	£2,801.97	
Polished satin 304 st. steel - Central WC pan	(L)	160500	£2,801.97	
Floor-standing WC				
Polished satin 304 st. steel - Right hand WC pan	(L)	160600	£2,801.97	
Polished satin 304 st. steel - Left hand WC pan	(L)	160700	£2,801.97	
Polished satin 304 st. steel - Central WC pan	(L)	160800	£2,801.97	
KOMPACT combi - Wall-mounted installation with access panels With 2 buttons: cold water/mixed water				
Floor-standing WC				
Polished satin 304 st. steel - Right hand WC pan	(L)	161600	£2,984.70	
Polished satin 304 st. steel - Left hand WC pan	(L)	161700	£2,984.70	
Polished satin 304 st. steel - Central WC pan	(L)	161800	£2,984.70	

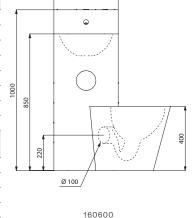


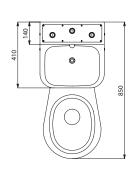






160300 160300/160600





161800

### **DELTA HD urinal**

Rimless



- Wall-hung individual rimless urinal.
- Compatible with all standard frame systems on the market.
- Bacteriostatic 304 stainless steel. Stainless steel thickness: 1.2mm.
- Rear (recessed) water inlet.
- Vandal-resistant: recessed waste outlet, concealed trap, and reinforced mounting frame.
- Quick and easy to install from the front thanks to a stainless steel mounting frame.
- Supplied with 11/2" P trap, fixing elements and theft prevention TORX security screws.
- CE marked. Complies with European standard EN 13407 for 2L flush.
- Weight: 7.5kg.
- 10-year warranty.

For valves, see recommendations for individual urinals on page 59.

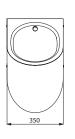
### **DELTA TC urinal**

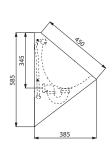
Rimless

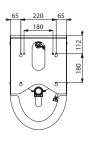


- Wall-hung individual rimless urinal, cross wall installation for service ducts.
- Bacteriostatic 304 stainless steel. Stainless steel thickness: 1.2mm.
- Rear (recessed) water inlet.
- Vandal-resistant: recessed waste outlet, concealed trap.
- 200mm threaded rod can be cut to size (other lengths available on request).
- Supplied with fixing elements.
- CE marked. Complies with European standard EN 13407 for 2L flush.
- Weight: 8kg.
- 10-year warranty.

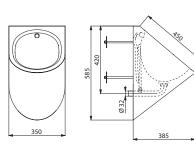
For urinal valves see the DELABIE catalogue "Water Controls for Public and Commercial Places" (DOC 609UK).

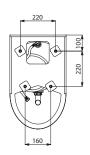






164770





160770

Wall-hung DELTA HD urinal Recessed water inlet - Pol. satin 304 st. steel <u>L</u>

164770 £697.15

Wall-hung DELTA TC urinal
Recessed water inlet - Pol. satin 304 st. steel



160770

£697.15

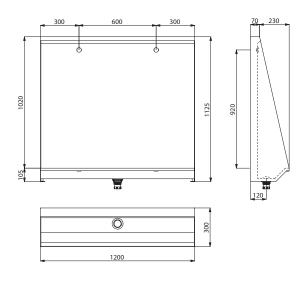
### L urinal

### Recessed - 1 to 3 services



- Trough urinal for recessing in the floor.
- Bacteriostatic 304 stainless steel. Stainless steel thickness: 1.2mm.
- Rear water inlet.
- Supplied with 1 stainless steel rinser and 1 flexible hose for the 600mm model; 2 stainless steel rinsers and 2 flexible hoses for the 1,200mm model; 3 stainless steel rinsers and 3 flexible hoses for the 1,800mm model.
- Water saving: optimal rinsing with 0.1 L/Sec. per service i.e. 0.3L per use.
- Central drainage.
- Waste outlet 1½". Supplied with waste and integrated trap (ref. 785000).
- Weight: 16.8kg for the 600mm model; 25.4kg for the 1,200mm model; 34kg for the 1,800mm model.
- 10-year warranty.

For valves, see recommendations for trough urinals on page 59.



130210

L urinal - Rear water inlet		
Polished satin 304 st. steel - 1 service - L. 600mm	130200	£844.24
Polished satin 304 st. steel - 2 services - L. 1,200mm	130210	£1,171.58
Polished satin 304 st. steel - 3 services - L. 1,800mm	130220	£1,575.20
Available on request: other lengths (600mm - 2 400mm	n)	





# PROFESSIONAL EQUIPMENT

# **Professional equipment**







HAND WASHBASINS DISPOSAL SINKS









DRINKING FOUNTAINS







PROFESSIONAL HAND WASHBASINS









ACCESSIBILITY SOLUTIONS 90











# PROFESSIONAL EQUIPMENT

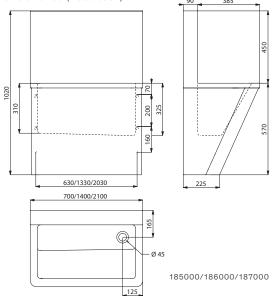
### Surgical scrub up trough

High upstand - "Hygiene +" design



- Wall-mounted surgical scrub up trough with 450mm upstand.
- Bacteriostatic 304 stainless steel. Stainless steel thickness: 1.2mm.
- Smooth surface and rounded inside edges for easy cleaning.
- "Hygiene +" design: reduces niches where bacteria can develop, concealed trap, easy to clean.
- Drainage on the right. Without overflow. Supplied with fixing elements.
- CE marked. Complies with European standard EN 14296.
- Weight: 20.3kg for the 700mm model; 34.4kg for the 1,400mm model; 48.5kg for the 2,100mm model. 10-year warranty.


For taps see the DELABIE catalogue "Water Controls for Healthcare Facilities and Retirement Homes" (DOC 900UK).



Surgical scrub up trough with high upstand		
Without tap holes		
Polished satin 304 st. steel - L. 700mm - 1 service	185000	£1,743.67
Polished satin 304 st. steel - L. 1,400mm - 2 services	186000	£2,156.57
Polished satin 304 st. steel - L. 2,100mm - 3 services	187000	£2,627.85
With 1 single tap hole Ø 22 per service		
Polished satin 304 st. steel - L. 700mm - 1 service	185100	£1,743.67
Polished satin 304 st. steel - L. 1,400mm - 2 services	186100	£2,156.57
Polished satin 304 st. steel - L. 2,100mm - 3 services	187100	£2,627.85
With 1 twin tap hole Ø 22 with 150mm centres per ser	vice	
Polished satin 304 st. steel - L. 700mm - 1 service	185200	£1,743.67
Polished satin 304 st. steel - L. 1,400mm - 2 services	186200	£2,156.57
Polished satin 304 st. steel - L. 2,100mm - 3 services	187200	£2,627.85
Available on request: other lengths (700mm - 2.400mm)		

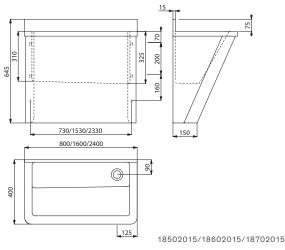
### Surgical scrub up trough

Low upstand - "Hygiene +" design




- Wall-mounted surgical scrub up trough with 75mm upstand.
- Complies with the former HTM64 guidance and new Health Building Note 00-10: Part C - Sanitary Assemblies (SU H1, SU H2, SU H3).
- Bacteriostatic 304 stainless steel. Stainless steel thickness: 1.2mm.
- Smooth surface and rounded inside edges for easy cleaning.
- "Hygiene +" design: reduces niches where bacteria can develop, concealed trap, easy to clean.
- Drainage on the right. Without overflow. Supplied with fixing elements
- CE marked. Complies with European standard EN 14296.
- Weight: 17.2kg for the 800mm model; 29.8kg for the 1,600mm model; 42.5kg for the 2,400mm model.
- 10-year warranty.

For taps see the DELABIE catalogue "Water Controls for Healthcare Facilities and Retirement Homes" (DOC 900UK).



Surgical scrub up trough with low upstand - Without tap hole			
Polished satin 304 st. steel - L. 800mm - 1 service	18502015	£1,733.26	
Polished satin 304 st. steel - L. 1,600mm - 2 services	18602015	£2,117.01	
Polished satin 304 st. steel - L. 2,400mm - 3 services	18702015	£2,615.88	
Available on request: other lengths (700mm - 2.800mm)			



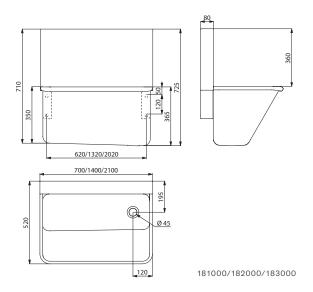
### Surgical scrub up trough

High upstand



- Wall-mounted surgical scrub up trough with 360mm upstand.
- Bacteriostatic 304 stainless steel. Stainless steel thickness: 1.2mm.
- Smooth surface and rounded inside edges for easy cleaning.
- Drainage on the right. Without overflow. Supplied with fixing elements.
- CE marked. Complies with European standard EN 14296.
- $\bullet$  Weight: 13.8kg for the 700mm model; 24.2kg for the 1,400mm model; 34.9kg for the 2,100mm model.
- 10-year warranty.

For taps see the DELABIE catalogue "Water Controls for Healthcare Facilities and Retirement Homes" (DOC 900UK).




Surgical scrub up trough with high upstand			
Without tap holes			
Pol. satin 304 st. steel - L. 700mm - 1 service	( <u>1</u> )	181000	£1,432.64
Pol. satin 304 st. steel - L. 1,400mm - 2 services	( <u>L</u> )	182000	£1,765.23
Pol. satin 304 st. steel - L. 2,100mm - 3 services	(L)	183000	£1,867.57
With 1 single tap hole Ø 22mm per service			
Pol. satin 304 st. steel - L. 700mm - 1 service	( <u>L</u> )	181100	£1,432.64
Pol. satin 304 st. steel - L. 1,400mm - 2 services	(L)	182100	£1,765.23
Pol. satin 304 st. steel - L. 2,100mm - 3 services	( <u>L</u> )	183100	£1,867.57
With 1 twin tap hole Ø 22mm with 150mm cer	ntres p	er service	
Pol. satin 304 st. steel - L. 700mm - 1 service	(L)	181200	£1,432.64
Pol. satin 304 st. steel - L. 1,400mm - 2 services	(L)	182200	£1,765.23
Pol. satin 304 st. steel - L. 2,100mm - 3 services	( <u>1</u> )	183200	£1,867.57
Available on request: other lengths (700mm - 2,	400mr	n)	

: dispatch within 4 weeks



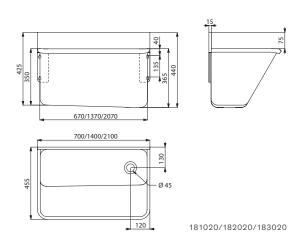
### Surgical scrub up trough

Low upstand



- Wall-mounted surgical scrub up trough with 75mm upstand.
- Bacteriostatic 304 stainless steel. Stainless steel thickness: 1.2mm.
- Smooth surface and rounded inside edges for easy cleaning.
- Drainage on the right. Without overflow. Supplied with fixing elements
- CE marked. Complies with European standard EN 14296.
- $\bullet$  Weight: 10.6kg for the 700mm model; 18.8kg for the 1,400mm model; 27kg for the 2,100mm model.
- 10-year warranty.

For taps see the DELABIE catalogue "Water Controls for Healthcare Facilities and Retirement Homes" (DOC 900UK).



Surgical scrub up trough with low upstand - Without tap holes				
Pol. satin 304 st. steel - L. 700mm - 1 service	(T)	181020	£1,304.74	
Pol. satin 304 st. steel - L. 1,400mm - 2 services	(T)	182020	£1,706.39	
Pol. satin 304 st. steel - L. 2,100mm - 3 services	( <u>1</u> )	183020	£1,790.80	

Available on request: other lengths (700mm - 2,800mm)



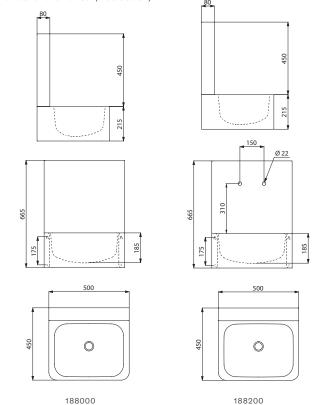
### Hygiene hand washbasin

High upstand



- Wall-mounted healthcare washbasin with 450mm upstand.
- Ideal for hospitals, healthcare establishments and medical practices.
- Bacteriostatic 304 stainless steel. Stainless steel thickness: 1.2mm.
- Available with or without tap hole.
- Smooth surface and rounded inside edges for easy cleaning.
- Deep bowl reduces the risk of splashing ensuring a comfortable hand-washing experience.
- Supplied with 11/4" waste. Without overflow.
- CE marked. Complies with European standard EN 14688.
- Weight: 10.2kg. 10-year warranty.

For taps see the DELABIE catalogue "Water Controls for Healthcare Facilities and Retirement Homes" (DOC 900UK).



Hygiene hand washbasins - Polished satin 304 stainless steel			
Without tap holes	(L)	188000	£749.23
With 1 single tap hole Ø 22mm centres	(L)	188100	£749.23
With 2 single tap hole Ø 22mm with 150mm per servi	ce	188200	£749.23
With 2 single tap holes Ø 22mm and Ø 30mm one above the other for electronic unit	(L)	188300	£749.23

: dispatch within 4 weeks



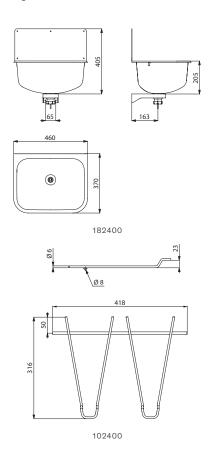
### Cleaners' sink with upstand

Wall-mounted



- Wall-mounted cleaners' sink with splashback.
- Bacteriostatic 304 stainless steel. Stainless steel thickness: 0.9mm.
- Seam-free, pressed bowl.
- Deep sink.
- Smooth surface. Rounded edges prevent injury.
- Supplied with 11/2" waste. Without overflow.
- Supplied with fixing elements and splashback.
- Option to add a stainless steel hinged, lift-up grid.
- Weight: 4.6kg. 10-year warranty.

For taps see the DELABIE "Water Controls for Healthcare Facilities and Retirement Homes" (DOC 900UK) and "Water Controls for Professional Catering" (DOC 200UK) catalogues.



Wall-mounted cleaners' sink		
Polished satin 304 stainless steel	182400	£345.38
Stainless steel hinged grid for model 182400	102400	£65.90

### : dispatch within 4 weeks



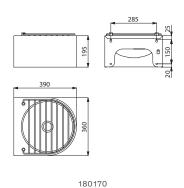
### **Disposal sink**

Wall-mounted



- Wall-mounted disposal sink.
- Bacteriostatic 304 stainless steel.
- Stainless steel thickness: 1.2mm.
- Smooth surface for easy cleaning.
- Hinged stainless steel bucket grid.
- Supplied with 1¼" waste.Without overflow.
- Supplied with fixing elements.
- Weight: 5.1kg.
- 10-year warranty.

A wall-mounted tap is recommended: see the DELABIE "Water Controls for Healthcare Facilities and Retirement Homes" (DOC 900UK) and "Water Controls for Professional Catering" (DOC 200UK) catalogues.



Wall-mounted disposal sink Polished satin 304 stainless steel

180170

£402.95

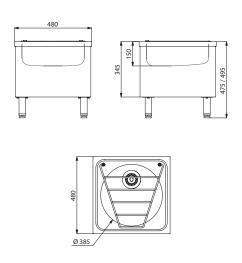
### **Disposal sink**

Floor-standing



- Floor-standing disposal sink.
- Bacteriostatic 304 stainless steel. Stainless steel thickness: 1mm.
- One-piece pressed bowl, seam-free.
- Smooth surface for easy cleaning.
- Adjustable feet height up to 40mm.
- Supplied with 11/2" waste. Without overflow.
- Hinged stainless steel bucket grid.
- Weight: 10.6kg.
- 10-year warranty.

A wall-mounted tap is recommended: see the DELABIE "Water Controls for Healthcare Facilities and Retirement Homes" (DOC 900UK) and "Water Controls for Professional Catering" (DOC 200UK) catalogues.



Floor-standing disposal sink		180150	0240 00
Polished satin 304 stainless steel	$\mathbb{U}$	180150	£718.23

180150

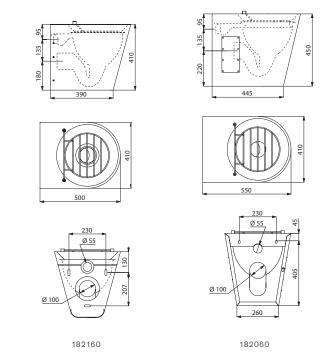
### XL S and XL P disposal sink

Wall-mounted or floor-standing



- Wall-mounted or floor-standing disposal sink.
- Bacteriostatic 304 stainless steel. Stainless steel thickness: 1.5mm.
- Smooth surface for easy cleaning.
- Concealed perimetral flushing system.
- Horizontal or vertical water inlet Ø 55mm.
- Horizontal or vertical water outlet Ø 100mm depending on model.
- Concealed drainage: shrouded sink.
- Quick and easy to install: from the front thanks to a stainless steel mounting frame or 2 access panels with theft prevention TORX security screws depending on the model.
- Hinged stainless steel bucket grid.
- Weight: 15kg for wall-mounted model (XL S); 16kg for floor-standing model (XL P). 10-year warranty.

For flush valves see the DELABIE catalogue "Water Controls for Public and Commercial Places" (DOC 609UK).



XL disposal sink - Polished satin 304 stainless steel			
Wall-mounted disposal sink (XLS) Horizontal water inlet	Û	182160	£1,376.66
Floor-standing disposal sink (XLP) Vertical water inlet	<u>(1)</u>	182060	£1,368.18
Floor-standing disposal sink (XLP) Horizontal water inlet	1	182070	£1,368.18

: dispatch within 4 weeks

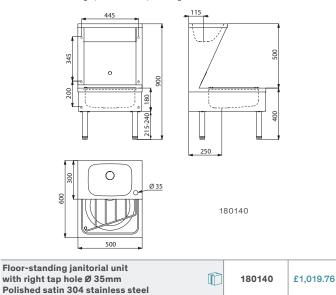
### Janitorial unit

Floor-standing



- Floor-standing janitorial unit.
- Complies with the former HTM64 guidance and new Health Building Note 00-10: Part C - Sanitary Assemblies (JU).
- Bacteriostatic 304 stainless steel. Stainless steel thickness: 1mm.
- Smooth surface for easy cleaning.
- Adjustable feet height up to 25mm. Hinged stainless steel bucket grid.
- Easy to maintain: access panel at the front.
- $\bullet$  Supplied with 1½" waste for the basin and 1½" waste for the disposal sink.
- Without overflow.
- We recommend the WRAS approved mixer: ref. G66452.
- CE marked. Complies with European standard EN 14688.
- Weight: 22kg. 10-year warranty.

A swivelling tap is recommended: see the DELABIE "Water Controls for Healthcare Facilities and Retirement Homes" (DOC 900UK) and "Water Controls for Professional Catering" (DOC 200UK) catalogues.



i dispatch within 4 weeks



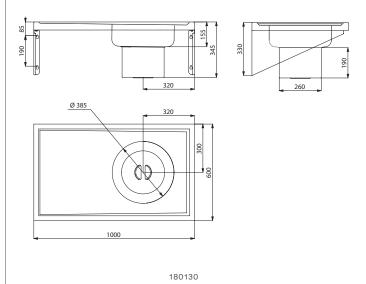
### **Plaster sink**

Wall-mounted



- Wall-mounted plaster sink.
- Complies with the former HTM64 guidance and new Health Building Note 00-10: Part C - Sanitary Assemblies (PS H).
- Bacteriostatic 304 stainless steel.
- Stainless steel thickness: 1.5mm.
- Smooth surface and flat edges for easy cleaning.
- Suitable for hospitals, other healthcare establishments and leisure centres.
- Supplied with removable plaster basket with lid to filter plaster debris.
- Can be installed in 2 ways: bowl on the right or bowl on the left.
- Waste outlet 11/2".
- Supplied with fixing elements.
- Weight: 17kg.
- 10-year warranty.

For taps see the DELABIE catalogue "Water Controls for Healthcare Facilities and Retirement Homes" (DOC 900UK).



Wall-mounted plaster sink
Polished satin 304 stainless steel

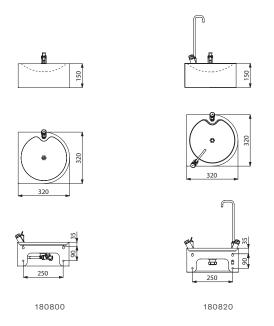
£1,429.85

### **SD** drinking fountains

Wall-mounted



- Wall-mounted drinking fountain.
- Bacteriostatic 304 stainless steel. Stainless steel thickness: 1.2mm.
- Rounded edges prevent injury.
- Supplied with a WRAS approved bubbler tap: chrome-plated, instant shut-off and adjustable flow rate, inlet M<sup>3</sup>/<sub>6</sub>.
- Flat perforated waste, without screws: easy to clean and vandal-resistant.
- Model ref. 180820 swan neck spout for filling bottles and flasks: chrome-plated brass body and stainless steel spout, instant shut-off with adjustable flow rate, M<sup>3</sup>/<sub>8</sub>" connection.
- Waste outlet 11/4".
- Supplied with fixing elements.
- Weight: 2.4kg for model without swan neck spout; 3kg for model with swan neck spout.
- 10-year warranty.



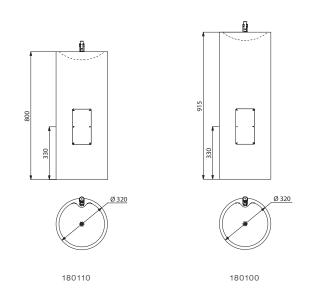
Wall-mounted SD drinking fountains - Polishe	ed sat	in 304 stainles	s steel
Integrated bubbler tap		180800	£360.74
Integrated bubbler tap and swan neck spout tap		180820	£435.37
Integrated bubbler tap and swan neck spout tap		180820	£435.3

### LHA and ILHA JR drinking fountains

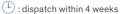
Floor-standing



- Floor-standing drinking fountain.
- Bacteriostatic 304 stainless steel. Stainless steel thickness: 0.8mm.
- Available in two different heights: 915mm and 800mm for children.
- Supplied with a WRAS approved bubbler tap: chrome-plated, instant shut-off and adjustable flow rate, inlet M%.
- Flat perforated waste, without screws: easy to clean and vandal-resistant.
- Recessed vertical water outlet. Waste outlet 11/4".
- $\bullet$  Weight: 9kg for the 800mm model; 9.6kg for the 915mm model.
- 10-year warranty.



£712.80
£673.85

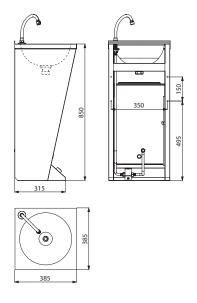


### **SXL** hand washbasin

Foot-operated



- Floor-standing, foot-operated hand washbasin.
- Bacteriostatic 304 stainless steel.
- Stainless steel thickness: 0.8mm.
- Supplied with swan neck spout and time flow tap with 7-second time flow.
- Easy to maintain: access panel at the front.
- Supplied with 11/4" waste.
- Without overflow.
- Supplied with fixing elements.
- CE marked. Complies with European standard EN 14688.
- Weight: 10kg.
- 10-year warranty.



180300

### Floor-standing SXL hand washbasin with integrated tap Polished satin 304 stainless steel

### L : dispatch within 4 weeks : stock item

180300

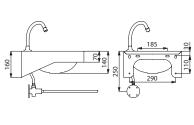
£746.42

### **GENOU** hand washbasin

Knee-operated



- Wall-mounted, knee-operated hand washbasin.
- Bacteriostatic 304 stainless steel.
- Stainless steel thickness: 1.2mm.
- Rounded edges prevent injury.
- Supplied with swan neck spout and time flow tap with 7-second time flow.
- Supplied with 11/4" waste.
- Without overflow.
- Supplied with fixing elements.
- CE marked. Complies with European standard EN 14688.
- Weight: 5kg.
- 10-year warranty.





180330

Wall-mounted GENOU hand washbasin
with integrated tap
Polished satin 304 stainless steel

180330

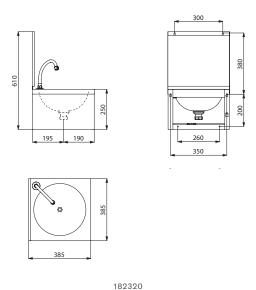
£498.89

### SXS mechanical hand washbasin

Knee-operated



- Wall-mounted, knee-operated hand washbasin.
- · Bacteriostatic 304 stainless steel.
- Stainless steel thickness: 0.8mm.
- Rounded edges prevent injury.
- Available with or without splashback.
- Bare model (without tap) or complete model (with tap and premixer).
- Complete model consists of: swan neck spout, soft-touch time flow tap with 7-second time flow and a premixer with non-return valves.
- Flat perforated waste, without screws: easy to clean and vandal-resistant.
- Water savings: flow rate pre-set at 3 lpm.
- Maximum hygiene: no manual contact with tap.
- Without overflow.
- Supplied with fixing elements.
- CE marked. Complies with European standard EN 14688.
- Weight: 4.3kg.
- 10-year warranty.



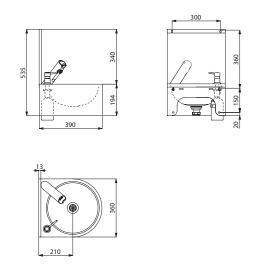
SXS mechanical hand washbasin without tap Hand washbasin alone, without splashback 181310 £277.85 Hand washbasin alone, with splashback 181320 £329.79 SXS mechanical hand washbasin with tap and premixer Complete hand washbasin without splashback 182310 £518.05 Complete hand washbasin with splashback 182320 £569.99 Soap dispenser 374001 £72.56

### **SXS** electronic hand washbasin

Electronic control




- Wall-mounted hand washbasin with electronic control.
- Bacteriostatic 304 stainless steel.
- Stainless steel thickness: 1.2mm.
- Rounded edges prevent injury.
- Available with or without splashback.
- Supplied with a WRAS approved electronic tap with integrated batteries and solenoid valve, a TMV3 and WRAS approved thermostatic mixing valve and a chrome-plated brass soap or hydroalcoholic gel dispenser.
- Supplied with 11/4" waste. Without overflow.
- Water savings: flow rate pre-set at 3 lpm.
- Maximum hygiene: no manual contact with tap, reduced-stagnation solenoid valve, duty flush prevents bacterial development.
- Supplied with fixing elements.
- CE marked. Complies with European standard EN 14688.
- Weight: 4.1kg.
- 10-year warranty.



SXS electronic hand washbasin with tap and soap dispenser			
Complete hand washbasin without splashback		18431015	£940.00
Complete hand washbasin with splashback	Û	18432015	£990.65

18432015



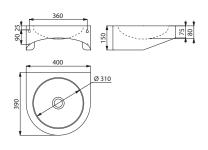
### **PMR XS hand washbasin**

Wall-mounted




- Wall-mounted hand washbasin.
- Basin internal diameter: 310mm.
- Bacteriostatic 304 stainless steel.
- Stainless steel thickness: 1.2mm.
- Rounded edges prevent injury.
- Supplied with 1¼" waste.
- Without overflow.
- Supplied with fixing elements.
- CE marked. Complies with European standard EN 14688.
- Weight: 3.9kg.
- 10-year warranty.

For taps and accessories see the DELABIE "Water Controls for Healthcare Facilities and Retirement Homes" (DOC 900UK) and "Accessibility and Accessories" (DOC 950UK) catalogues.



120400



### : dispatch within 4 weeks



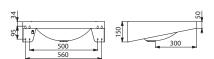
### **TRAPEZ** washbasin

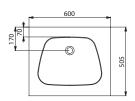
Wall-mounted



- Wall-mounted washbasin, 600 × 505mm.
- Bacteriostatic 304 stainless steel.
- Stainless steel thickness: 1.2mm.
- Rounded edges prevent injury.
- Supplied with 11/4" waste.
- Without overflow.
- Supplied with fixing elements.
- CE marked. Complies with European standard EN 14688.
- Weight: 5.5kg.
- 10-year warranty.

For taps and accessories see the DELABIE "Water Controls for Healthcare Facilities and Retirement Homes" (DOC 900UK) and "Accessibility and Accessories" (DOC 950UK) catalogues.





120270

Wall-mounted TRAPEZ washbasin - Polished satin 304 stainless steel				
Without tap hole		120270	£409.32	
With central tap hole Ø 35mm		121270	£409.32	

# PROFESSIONAL

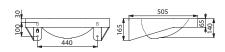
### FRAJU PMR washbasin

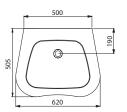
Wall-mounted



- Wall-mounted washbasin, 620 × 505mm.
- Bacteriostatic 304 stainless steel.
- Stainless steel thickness: 1.2mm for the bowl and 1.5mm for surround.
- Rounded edges prevent injury.
- Supplied with 1¼" waste.
- Without overflow.
- Supplied with fixing elements.
- CE marked. Complies with European standard EN 14688.
- Weight: 5kg.
- 10-year warranty.

For taps and accessories see the DELABIE "Water Controls for Healthcare Facilities and Retirement Homes" (DOC 900UK) and "Accessibility and Accessories" (DOC 950UK) catalogues.





120440

Without tap hole	120440	£447.71
With central tap hole Ø 35mm	121440	£447.71

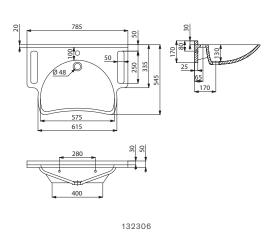
### **MINERALCAST PMR washbasin**

Wall-mounted

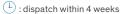


- Wall-mounted washbasin, 785 × 545 × 170mm.
- With integral side grips which can be used as a support or a towel holder.
- MINERALCAST: composite material consisting of natural minerals and polyester resin.
- Shallow washbasin.
- Uniform, non-porous surface is easy to clean.
- One-piece cast washbasin, seam-free, for easy maintenance and better hygiene.
- Warm to the touch.
- · Without overflow.
- Supplied with fixing elements.
- White, RAL 9016.
- CE marked. Complies with European standard EN 14688.
- Weight: 21.5kg.
- 10-year warranty.

For taps and accessories see the DELABIE "Water Controls for Healthcare Facilities and Retirement Homes" (DOC 900UK) and "Accessibility and Accessories" (DOC 950UK) catalogues.




Wall-mounted MINERALCAST PMR washbasin with central tap hole Ø 35mm	132306	£674.32
_	_	



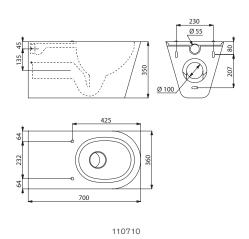
### 700 S, 700 P and 700 S TC WC pans

Wall-hung or floor-standing



- 700mm elongated pan for improved comfort.
- WC wall-hung model (700 S); floor-standing model (700 P) and WC wall-hung model for cross wall installation in service ducts (700 S TC).
- Bacteriostatic 304 stainless steel. Stainless steel thickness: 1.5mm.
- One-piece pressed WC bowl, seam-free for easy maintenance and better hygiene.
- WC bowl surface is polished with rounded edges for easy cleaning.
- Concealed perimetral flushing rim.
- Horizontal water inlet: Ø 55mm.
- Horizontal waste outlet: Ø 100mm.
- Water saving: works with 4L or more of water.
- $\bullet$  CE marked. Complies with European standard EN 997 for 4L flush.
- Weight: 14.5kg for the 700 S model; 15kg for the 700 P model; 16.5kg for the 700 S TC model.
- 10-year warranty.

For flush valves and accessories see the DELABIE "Water Controls for Public and Commercial Places" (DOC 609UK) and "Accessibility and Accessories" (DOC 950UK) catalogues.



WC pan for people with reduced mobility - 700mm Polished satin 304 stainless steel				
Wall-hung WC pan (700 S)		110710	£1,189.62	
Floor-standing WC pan (700 P)		110700	£1,240.78	
Wall-hung WC pan for installation in service duct (700 S TC)	(L)	160710	£1,249.28	

: dispatch within 4 weeks



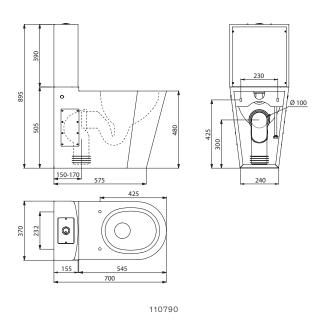
### **MONOBLOCO 700 PMR WC pan**

With cistern



- Floor-standing WC pan with dual flush cistern 3L/6L.
- 700mm elongated pan for improved comfort.
- Bacteriostatic 304 stainless steel. Stainless steel thickness: 1.5mm.
- One-piece pressed WC bowl, seam-free for better hygiene.
- WC bowl surface is polished with rounded edges for easy cleaning.
- Concealed perimetral flushing rim. Water supply can be recessed from below or exposed from the side (right/left).
- Recessed horizontal or vertical waste outlet. Supplied with PVC pipe.
- Pre-drilled holes for fixing the toilet seat. Supplied with stainless steel blanking caps when installed without toilet seat.
- Quick to install: 2 access panels with theft prevention TORX security screws.
- CE marked. Complies with European standard EN 997 for 4L flush.
- · Weight: 22kg.
- 10-year warranty.

For accessories see the DELABIE "Accessibility and Accessories" catalogue (DOC 950UK).



MONOBLOCO 700 PMR WC pan		110790	£1.483.82
MONOBLOCO 700 PMR WC pan Polished satin 304 stainless steel - With cistern	tern 🖳	110790	£1,483.82

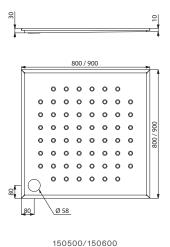
### **PMR** shower tray

Recessed




- Slimline shower tray for recessed installation.
- Bacteriostatic 304 stainless steel.
- Stainless steel thickness: 1.5mm.
- Drainage slope.
  Supplied with 1½" waste.
- Non-slip surface.
- CE marked. Complies with European standard EN 14527.
- Weight: 8.5kg for the 800 × 800mm model; 9.5kg for the  $900 \times 900$ mm model.
- 10-year warranty.

For shower controls and accessories see the DELABIE "Water Controls for Healthcare Facilities and Retirement Homes" (DOC 900UK) and "Accessibility and Accessories" (DOC 950UK) catalogues.



Recessed PMR shower tray - Polished satin 304 stainless steel				
800 × 800 - Depth 30mm		150500	£473.30	
900 × 900 - Depth 30mm	n	150600	£537.26	







# Certification Advice Reference index

SOLUTIONS FOR COMMERCIAL PLACES INSPIRATION **96** 

SANITARY APPLIANCES CERTIFICATION 104

MAINTENANCE ADVICE 104

INSTALLATION ADVICE 105

REFERENCE INDEX


106

### **DELABIE** / Solutions for commercial places









### THE DAYS OF SMELLY LATRINES AND REPULSIVE SANITARY FACILITIES ARE GONE!

Users' needs have changed. Even if cleanliness is fundamental, comfort and aesthetics also play an important role in upholding the facility manager's or owner's image.

Stainless steel is a prestigious, high quality material, shown at its best in the design of DELABIE's sanitary ware. A toilet, hand washbasin or urinal made from DELABIE's stainless steel have become key architectural elements for sanitary facilities.










# THE FIGHT AGAINST VOLUNTARY OR INVOLUNTARY VANDALISM

Stainless steel is a highly resistant and durable material.

DELABIE's stainless steel sanitary ware will withstand heavy loads, abrasions, scratches and chemical products.

In areas requiring secure installations (e.g. prisons), cross wall options are ideal since the components and fixing elements cannot be accessed by the user.





### **ENVIRONMENTALLY FRIENDLY**

Stainless steel is 100% recyclable, contributing to sustainable development and protecting the environment. DELABIE's stainless steel sanitary ware contains 60% recycled stainless steel.

DELABIE's stainless steel sanitary ware requires less energy to manufacture due to the use of advanced technologies (cold pressing, TIG and laser welding).

Lighter than ceramic, their transportation consumes fewer resources.





### **DELABIE** / Solutions for commercial places







# STAINLESS STEEL, ESSENTIAL FOR HYGIENE


The aseptic qualities of stainless steel have been regularly proven. Stainless steel is bacteriostatic: bacterial retention after cleaning is extremely low, up to 20 times less than for other materials such as glass or plastic.

A thin, invisible protective layer forms continuously when in contact with air or water. If the surface is damaged mechanically, the stainless steel is protected against corrosion.


Particular attention has been paid to designing sanitary ware with limited assembly and reduced numbers of seams to avoid dirt deposits and bacterial niches, and therefore to facilitate cleaning.















### SANITARY APPLIANCES CERTIFICATION

### What is the CE mark?

The CE mark is a mandatory European marking for all products subject to one or more European Directives. It indicates that the products comply with the essential requirements regarding safety, public health and consumer protection. It gives the products concerned the right of free movement throughout the European Union.

In order to mark its products with the CE mark, a manufacturer must carry out, or have carried out on its behalf, checks and tests which ensure that the product complies with the essential requirements set out in the relevant Directives.

### Which sanitary appliances carry the CE mark?

European Standard	Product family
EN 14688	Washbasins
EN 14296	Communal wash troughs and surgical scrub-up troughs
EN 997	WC pans and close coupled WCs with an integral trap
EN 13407	Wall-hung urinals
EN 14527	Shower trays

### How do you recognise a CE marked product?

The CE mark is normally displayed on the product or, if not, on the packaging or accompanying documents.

The manufacturer must draw up a CE declaration of conformity (declaration of performance). In the document the manufacturer states that the product complies with the "essential health and safety requirements" that apply to the product and for which the manufacturer assumes responsibility. All the CE declarations of conformity (declarations

All the CE declarations of conformity (declarations of performance) are available online at www.delabie.co.uk.

### What does the CE mark provide for sanitary appliances?

The CE mark guarantees the performance and safety of sanitary appliances for normal use, in particular in terms of hygiene, efficiency and reliability.

The main elements tested, depending on the type of sanitary appliance, are:

- resistance to loads (150kg for washbasins, 400kg for WCs, 100kg for urinals);
- the evacuation of water with no stagnation (washbasins, shower trays);
- resistance to water temperature variations;
- resistance to chemical products and cleaning products (acetic acid, sodium hydroxide, ethanol, sodium hypochlorite, methylene blue, sodium chloride);
- resistance to scratching and abrasion;
- ease of cleaning;
- optimal pan rinsing (WCs and urinals);
- the effective evacuation of residues for WCs (tests with toilet paper and plastic balls);
- no splashing, or splashing outside the toilet bowl (WCs, urinals).



### **MAINTENANCE ADVICE**

Stainless steel is easy to clean and is very durable over the long term.

When stainless steel comes into contact with certain chemical substances or with inappropriate cleaning agents, there is a possible risk of staining or discolouration.

In order to guarantee the stainless steel's properties against corrosion, it is essential to always keep the surface clean.

For everyday cleaning, we recommend following the instructions below:

- use mild soapy water;
- rinse thoroughly with clean water;
- dry with a soft and clean cloth.

Never use abrasive products, scouring powder, bleaching products such as bleach or any other chlorine, acid or alcohol-based products. If the product comes into contact with any of these, rinse thoroughly with clean water.

### **RECOMMENDED INSTALLATION HEIGHTS (mm)**

	Height	Standard installation height	Installation height for PRM*	Installation height for children
Hand washbasins*		800	850	X
Washbasins		850 to 900	800 to 850	550 to 700
Wall-hung WC pans		400 to 430	450 to 500	350 to 390
Urinals		650 to 710	Install urinals at different heights	400 to 500

<sup>\*</sup> Hand washbasins: washbasins less than 530mm in width, designed only for hand washing (source: European standard EN 14688).

For more information on the installation of sanitary areas for people with reduced mobility please consult the Space guide found in the DELABIE "Accessibility and Accessories" catalogue (DOC 950UK).

<sup>\*</sup> PRM: People with reduced mobility = People that experience trouble moving around, either temporarily or permanently. For example: the sensory impaired and people suffering from a mental illness, people in wheelchairs, people missing limbs, people of short stature, the elderly, pregnant women, people carrying heavy luggage and people with children (including children in pushchairs).

### **DELABIE** / Reference index

REF.	DESCRIPTION	£ (Excl. VAT)	P.
100209	2 × Bumper for CANAL wash trough	37.10	37
100240	Splashback L.600 H.300 304 stainless steel satin finish	85.72	37
100250	Splashback L.1200 H.300 304 stainless steel satin finish	138.87	37
100260	Splashback L.1400 H.300 304 stainless steel satin finish	154.52	37
100280	Splashback L.1800 H.300 304 stainless steel satin finish	191.99	37
100300	Splashback L.2400 H.300 304 stainless steel satin finish	275.01	37
100310	Splashback L.3000 H.300 304 stainless steel satin finish	312.34	37
100509	Replaced by 101309	-	-
100569	Inlet socket union for squat WC Ø55	46.95	71
100590	LISO urinal divider 304 stainless steel satin	498.54	55
100600	LISO XL urinal divider 304 stainless steel satin	558.06	55
100610	TU urinal divider 304 stainless steel satin	313.03	54
100620	AZA urinal divider 304 stainless steel satin	228.04	55
100620BK	AZA urinal divider matte black stainless steel	340.36	13
100900	Divider for wall mtd multi urinal 304 stainless steel satin	162.16	58
100900		153.51	29
101309	Trap cover for FRAJU washbasin  Silicone membrane for HYBRIMATIC and waterless urinals		
		52.72	54
101429	Replaced by 102419	- 407.00	-
101619	WC seat no lid S21/700 black polyethylene	127.92	47
101829	Replaced by 102819	-	-
102029	Discontinued	-	-
102400	Hinged stainless steel grid for ref 182400	65.90	84
102419	Slim WC seat with lid BCN black Duroplast	63.96	47
102629	Discontinued	-	-
102819	Slim WC seat with lid S21 black Duroplast	63.96	47
102839	Slim WC seat with lid S21 grey Duroplast	63.96	47
110100	BCN P floor standing WC horizontal inlet 304 st steel satin	978.57	45
110110	BCN S wall mtd WC horizontal inlet 304 stainless steel satin	831.46	43
110112	Wall-hung BCN S WC pan horiz inlet 304 SS satin ext pol int	1,010.54	43
110300	S21 P floor standing WC horizontal inlet 304 st steel satin	1,016.94	44
110300BK	S21 P floor standing WC horizontal inlet matte black st st	1,358.77	11
110310	S21 S wall mtd WC horizontal inlet 304 stainless steel satin	966.95	41
110310BK	S21 S wall mtd WC horizontal inlet matte black st steel	1,245.59	11
110310PAD	S21 S wall mtd WC 304 SS satin + 2 × Black protective pads	1,085.90	41
110390	MONOBLOCO S21 WC 304 stainless steel satin with cistern	1,396.84	46
110390BK	MONOBLOCO S21 WC matte black stainless steel with cistern	1,889.16	11
110700	700 P floor standing WC horizontal inlet 304 st steel satin	1,240.78	44/92
110710	700 S wall mtd WC horizontal inlet 304 stainless steel satin	1,189.62	41/92
110710BK	700 S wall mtd WC horizontal inlet matte black st steel	1,505.09	11
110790	MONOBLOCO 700 PMR WC 304 stainless steel satin with cistern	1,483.82	46/92
111300	S21 P floor standing WC vertical inlet 304 satin st steel	1,095.99	-
111700	700 P floor standing WC vertical inlet 304 satin st steel	1,301.34	-
112518	Discontinued	-	-
113610	Squat WC SHA 700 1 spreader no siphon Ø1" 304 st steel satin	450.41	71
113620	Squat WC SHA 700 1 spreader w. siphon Ø1" 304 st steel satin	626.02	71
113710	Squat WC SHA XS 1 spreader no siphon 304 st steel satin	351.26	71
113720	Squat WC SHA XS 1 spreader with siphon 304 st steel satin	526.90	71
120110	ALGUI counter top basin no tap hole 304 st steel satin	511.65	19
120110BK	ALGUI counter top basin no tap hole matte black st steel	618.36	7
120112	ALGUI counter top basin no tap hole 304 SS satin ext pol int	671.56	19
120130	BOB wall mtd basin no tap hole 304 st steel satin	402.04	25
120150	AQUEDUTO wall mtd basin no tap hole 304 st steel satin	742.16	23
120170	BAILA basin no tap hole 304 satin stainless steel w/o overflow	639.59	21
120170	BAILA basin no tap hole 304 statin statiness steel w/o over how	767.50	21
120172	MINI BAILA basin no tap hole 304 satin st steel w/o overflow	479.99	27
	· ·		27
120182	MINI BAILA basin no tap hole 304 st steel satin ext pol int	609.13	
120240	CANAL trough L600 no tap hole right waste 304 satin st steel	404.09	36
120250	CANAL trough L1200 no tap hole right waste 304 satin st steel	510.39	36
120260	CANAL trough L1400 no tap hole right waste 304 satin st steel	564.11	36
120270	TRAPEZ basin no tap hole 304 satin st. steel w/o overflow	409.32	28/90
120280	CANAL trough L1800 no tap hole right waste 304 satin st steel	621.68	36
120300	CANAL trough L2400 no tap hole right waste 304 satin st steel	773.32	36
120310	CANAL trough L3000 no tap hole right waste 304 satin st steel	852.64	36
120390	DUPLO RP twin basin no tap hole 304 sat st steel w/o overflow	908.22	33

REF.	DESCRIPTION	£ (Excl. VAT)	P.
120400	PMR XS basin vert waste no tap hole 304 satin stainless steel	294.22	28/90
120430	FRAJU basin no tap hole no overflow 304 st steel satin	390.15	29
120440	FRAJU PMR basin no tap hole no overflow 304 st steel satin	447.71	29/91
120470	HEMI inset basin Ø310 304 satin stainless steel w/o overflow	121.11	17
120471	HEMI inset basin Ø310 304 bright pol st steel w/o overflow	170.56	17
120490	HEMI inset basin Ø385 304 satin stainless steel w/o overflow	145.89	17
120490BK	HEMI inset basin Ø385 matte black st steel w/o overflow	232.74	5
120491	HEMI inset basin Ø385 304 bright pol st steel w/o overflow	194.92	17
120550	MINIMAL basin no tap hole 304 satin st steel w/o overflow	382.47	25
120650	QUADRA basin no tap hole 304 satin st steel without overflow	417.77	17
120650BK	QUADRA basin no tap hole matte black st steel w/o overflow	515.36	5
120652	QUADRA counter top basin no taphole 304 SS satin ext pol int	536.02	17
120710	REDO basin no tap hole 304 satin stainless steel w/o overflow	358.16	24
120720	REDO-T basin no tap hole 304 satin st steel w/o overflow	682.23	21
120750	TRIPLO RP 3 basins no tap hole 304 satin st steel w/o overflow	1,266.38	33
120800	FACIL basin no tap hole 304 satin stainless steel w/o overflow	341.28	24
120810	UNITO counter top basin no tap hole no overflow 304 sat SS	395.94	19
120810BK	UNITO counter top basin no tap hole no o/flow matte black SS	494.79	7
120830	UNITO wall mtd basin no tap hole no overflow 304 satin SS	395.94	23
121130	BOB wall mtd basin right tap hole Ø35 304 st steel sat	402.04	25
121150	AQUEDUTO wall mtd basin centre hole Ø35 304 st steel satin	742.16	23
121150BK	AQUEDUTO wall mtd basin centre hole Ø35 matte black st steel	1,011.08	9
121170	BAILA basin Ø35 ctr tap hole 304 satin st. steel w/o overflow	639.59	21
121180	MINI BAILA basin Ø35 ctr taphole 304 satin st st no overflow	479.99	27
121180BK	MINI BAILA basin Ø35 ctr tap hole no o/flow matte black SS	649.23	9
121240	CANAL trough L600 Ø22 tap hole right waste 304 satinst steel	404.09	-
121250	CANAL trough L1200 2 Ø22 tap holes right waste 304 satin st st	510.39	36
121260	CANAL trough L1400 2 Ø22 tap holes right waste 304 satin st st	564.11	-
121270	TRAPEZ basin Ø35 ctr tap hole 304 satin st. steel w/o overflow	409.32	28/90
121280	CANAL trough L1800 3 Ø22 tap holes right waste 304 satin st st	621.68	36
121300	CANAL trough L2400 4 Ø22 tap holes right waste 304 satin st st	773.32	36
121310	CANAL trough L3000 5 Ø22 tap holes right waste 304 satin st st	852.64	-
121360	LAVANDO basin Ø35 left tap hole 304 satin st steel w/o overflow	408.10	27
121370	LAVANDO basin Ø35 right tap hole 304 satin st steel w/o overflow	408.10	27
121390	DUPLO RP twin basin Ø35 tap hole 304 sat st steel w/o overflow	908.22	33
121430	FRAJU basin Ø35 ctr tap hole 304 satin st. steel w/o overflow	390.15	29
121440	FRAJU PMR basin tap hole Ø35 no overflow 304 st steel satin	447.71	29/91
121550	MINIMAL basin Ø35 ctr tap hole 304 satin st steel w/o overflow	382.47	25
121710	REDO basin Ø35 ctr tap hole 304 satin st. steel w/o overflow	358.16	24
121720	REDO-T basin Ø35 ctr tap hole 304 satin st steel w/o overflow	682.23	21
121750	TRIPLO RP 3 basins Ø35 tap hole 304 sat st steel w/o overflow	1,266.38	33
121800	FACIL basin Ø35 right tap hole 304 satinst steel w/o overflow	341.28	24
121810	UNITO counter top basin Ø35 ctr hole no overflow 304 sat SS	450.75	19
121810BK	UNITO ctr top basin Ø35 ctr hole no o/flow matte black SS	555.19	7
121830	UNITO wall mtd basin Ø35 ctr tap hole no o/flow 304 satin SS	450.75	23
121830BK	UNITO wallmtd basin Ø35 ctr tap hole no o/flow matte blackSS	542.72	7
122240	CANAL trough L600 no tap hole left waste 304 satin st steel	404.09	-
122250	CANAL trough L1200 no tap hole left waste 304 satin st steel	510.39	36
122260	CANAL trough L1400 no tap hole left waste 304 satin st steel	564.11	-
122280	CANAL trough L1800 no tap hole left waste 304 satinst steel	621.68	36
122300	CANAL trough L2400 no tap hole left waste 304 satin st steel	773.32	-
122310	CANAL trough L3000 no tap hole left waste 304 satinst steel	852.64	-
122650	QUADRA basin Ø35 left tap hole 304 satin st steel w/o overflow	417.77	-
122800	FACIL basin Ø35 left tap hole 304 satinst steel w/o overflow	341.28	-
123240	CANAL trough L600 Ø22 tap hole left waste 304 satin st steel	404.09	-
123250	CANAL trough L1200 2 Ø22 tap holes left waste 304 satin st st	510.39	-
123260	CANAL trough L1400 2 Ø22 tap holes left waste 304 satinst st	564.11	-
123280	CANAL trough L1800 3 Ø22 tap holes left waste 304 satin st st	621.68	-
123300	CANAL trough L2400 4 Ø22 tap holes left waste 304 satinst st	773.32	-
123310	CANAL trough L3000 5 Ø22 tap holes left waste 304 satinst st	852.64	-
123400	PMR XS basin vert waste Ø35 right tap hole 304 satin st steel	294.22	28/90
123650	QUADRA basin Ø35 right tap hole 304 satin st st w/o overflow	417.77	-
124170	BAILA basin no tap hole 304 satin stainless steel w/ overflow	663.94	-
124270	TRAPEZ basin no tap hole 304 satin stainless steel w/ overflow	433.68	-

References prefixed by \* are available while stocks last. References are listed in ascending alphanumerical order.

REF.	DESCRIPTION	£ (Excl. VAT)	P.
124390	Replaced by 120390	_ (_Xeii	•••
124430	FRAJU basin no tap hole 304 satin stainless steel w/ overflow	409.32	
124440	FRAJU PMR basin no tap hole 304 satin st steel with overflow	472.07	
124470	HEMI inset basin Ø310 304 satin stainless steel with overflow	140.15	
124471	HEMI inset basin Ø310 304 bright pol st steel with overflow	194.92	
124490	HEMI inset basin Ø385 304 satin stainless steel with overflow	170.25	
124491	HEMI inset basin Ø385 304 bright pol st steel with overflow	219.29	
124451	MINIMAL basin no tap hole 304 satin st steel with overflow	406.84	
	·		
124650	QUADRA basin no tap hole 304 satin st steel with overflow	442.13	-
124710	REDO basin no tap hole 304 satin stainless steel with overflow	382.53	-
124720	REDO-T basin no tap hole 304 satinst steel with overflow	706.57	-
124750	Replaced by 120750	-	
124800	FACIL basin no tap hole 304 satin stainless steel w/ overflow	365.64	
125170	BAILA basin Ø35 ctr tap hole 304 satin st. steel with overflow	663.94	-
125270	TRAPEZ basin Ø35 ctr tap hole 304 satin st. steel w/ overflow	433.68	
125390	Replaced by 121390	-	-
125430	FRAJU basin Ø35 ctr tap hole 304 satin st steel w/ overflow	409.32	-
125440	FRAJU PMR basin Ø35 tap hole 304 satin st steel with overflow	472.07	-
125550	MINIMAL basin Ø35 ctr tap hole 304 satin st steel w/ overflow	406.84	-
125710	REDO basin Ø35 ctr tap hole 304 satin st steel w/ overflow	382.53	-
125720	REDO-T basin Ø35 ctr tap hole 304 satin st steel w/ overflow	706.57	-
125750	Replaced by 121750	-	-
126650	QUADRA basin Ø35 left tap hole 304 satin st steel w/ overflow	442.13	-
126800	FACIL basin Ø35 left tap hole 304 satin st steel w/ overflow	365.64	-
127650	QUADRA basin Ø35 right tap hole 304 satin st steel w/ overflow	442.13	-
127800	FACIL basin Ø35 right tap hole 304 satin st steel w/ overflow	365.64	-
130100	L wall mtd multi urinal L1200 top inlet 304 st steel satin	785.89	58
130110	L wall mtd multi urinal L1800 top inlet 304 st steel satin	1,052.32	58
130120	L wall mtd multi urinal L 2400 top inlet 304 st steel satin	1,265.43	58
130200	L recessed urinal L600 back inlet 304 st steel sat	844.24	56/77
130210	L recessed multi urinal L1200 back inlet 304 st steel satin	1,171.58	56/77
130220	L recessed multi urinal L1800 back inlet 304 st steel satin	1,575.20	56/77
130300	LP free standing urinal L600 back inlet 304 st steel satin	895.42	57
130310	LP free standing urinal L 1200 rear inlet 304 st steel satin	1,279.47	57
130320	LP free standing urinal L 1800 rear inlet 304 st steel satin	1,598.94	57
132306	MINERALCAST PMR wall mounted basin L.785 Ø35 centre hole	674.32	31/91
133788	Discontinued		-
133888	Discontinued	_	
134118	Discontinued	-	
134170	DELTA wall mtd urinal top inlet 304 stainless steel satin	606.20	53
134710	DELTA urinal top inlet vertical waste 304 st steel satin	606.20	53
134718	Discontinued	000.20	- 55
	DELTA wall mtd urinal back inlet 304 stainless steel satin	606.00	53
134770		606.20	
134772	DELTA urinal rear inlet 304 st steel satin exterior pol int	727.47	53
135010	FINO WF wall mounted water free urinal 304 st steel satin	468.10	54
135110	FINO wall mtd urinal top inlet 304 stainless steel satin	441.45	51
135710	FINO wall mtd urinal back inlet 304 stainless steel satin	441.45	51
135710BK	FINO wall mtd urinal back inlet matte black stainless steel	511.63	13
150100	700×700 shower tray depth 60mm 304 stainless steel satin	255.83	62
150300	800×800 shower tray depth 60mm 304 stainless steel satin	314.45	62
150500	PMR 800×800 shower tray depth 30mm 304 stainless steel satin	473.30	63/93
150600	PMR 900×900 shower tray depth 30mm 304 stainless steel satin	537.26	63/93
160130	BOBTC wall mtd basin no tap hole 304 st steel satin finish	462.33	66
160250	PMR XS TC wall mtd basin no tap hole 304 st steel satin finish	410.76	67
	Combi KOMPACT basin WC wall mtd right 304 st steel satin	2,801.97	75
160300	CO1 CTC well mtd WC having ntol inlot 204 at ateal actin	966.95	70
160300 160310	S21 S TC wall mtd WC horizontal inlet 304 st steel satin	900.95	
	COMMISSARIAT SD antivandal rec washbasin st steel satin	561.39	68
160310			
160310 160330	COMMISSARIAT SD antivandal rec washbasin st steel satin	561.39	68
160310 160330 160340	COMMISSARIAT SD antivandal rec washbasin st steel satin TEK TC wall mtd basin with integrated tap 304 st steel satin	561.39 964.02	68 68
160310 160330 160340 160360	COMMISSARIAT SD antivandal rec washbasin st steel satin TEK TC wall mtd basin with integrated tap 304 st steel satin DUO S TC R wall mtd basin no tap hole 304 st steel satin	561.39 964.02 532.60	68 68 67
160310 160330 160340 160360 160370 160400	COMMISSARIAT SD antivandal rec washbasin st steel satin TEK TC wall mtd basin with integrated tap 304 st steel satin DUO S TC R wall mtd basin no tap hole 304 st steel satin DUO S TC L wall mtd basin no tap hole 304 st steel satin Combi KOMPACT basin WC wall mtd left 304 st steel satin	561.39 964.02 532.60 532.60 2,801.97	68 68 67 67
160310 160330 160340 160360 160370	COMMISSARIAT SD antivandal rec washbasin st steel satin TEK TC wall mtd basin with integrated tap 304 st steel satin DUO S TC R wall mtd basin no tap hole 304 st steel satin DUO S TC L wall mtd basin no tap hole 304 st steel satin	561.39 964.02 532.60 532.60	68 68 67 67 75

REF.	DESCRIPTION	£ (Excl. VAT)	P.
160700	Combi KOMPACT basin WC floor std left 304 st steel satin	2,801.97	75
160710	700 S TC wall mounted WC horizontal inlet 304 st steel satin	1,249.28	70/92
160770	DELTA TC wall mtd urinal back inlet 304 st steel satin	697.15	76
160800	Combi KOMPACT basin WC floor std centre 304 st steel satin	2,801.97	75
161340	TEK wall mtd basin with integrated tap 304 st steel satin	997.73	69
161360	TEK HW/CW wall mtd basin with integ. tap 304 st steel satin	1,407.07	69
161440	TEK wall mtd basin + integ electronic tap 304 st steel satin	1,375.10	69
161600	KOMPACT HW/CW Combi basin WC free stding right 304 st st sat	2,984.70	75
161700	KOMPACT HW/CW Combi basin WC free stding left 304 st st sat	2,984.70	75
161800	KOMPACT HW/CW Combi basin WC free std centre 304 st st sat	2,984.70	75
162300	Combi KOMPACT with cistern WC wall mtd right 304 sat st st	2,801.97	74
162400	Combi KOMPACT with cistern WC wall mtd left 304 sat st steel	2,801.97	74
162500	Combi KOMPACT with cistern WC wall mtd ctr 304 sat st steel	2,801.97	74
162600	Combi KOMPACT cistern WC floor std right 304 sat st steel	2,801.97	74
162700	Combi KOMPACT cistern WC floor std left 304 sat st steel	2,801.97	74
162800	Combi KOMPACT cistern WC floor std centre 304 sat st steel	2,801.97	74
164130	BOB HD wall mtd basin no tap hole 304 satin stainless steel	462.33	66
164770	DELTA HD wall mtd urinal back inlet 304 st steel satin	697.15	76
166300	Combi KOMPACT TC basin WC wall mtd right 304 st steel satin	2,801.97	73
166400	Combi KOMPACTTC basin WC wall mtd left 304 st steel satin	2,801.97	73
166500	Combi KOMPACT TC basin WC wall mtd centre 304 st steel satin	2,801.97	73
166600	Combi KOMPACT TC basin WC floor std right 304 st steel satin	2,801.97	73
166700	Combi KOMPACT TC basin WC floor std left 304 st steel satin	2,801.97	73
166800	Combi KOMPACT TC basin WC floor std centre 304 st steel sat	2,801.97	73
180100	ILHA free standing water fountain H915 304 st steel satin	712.80	87
180100	ILHA JR free std water fountain H800 304 st steel satin	673.85	87
180130			86
	Hospital plaster sink wall mounted 304 stainless steel satin	1,429.85	
180140	Floor standing combi basin sink 304 stainless steel satin	1,019.76	86
180150	Floor standing cleaners sink 304 stainless steel satin	718.23	85
180170	Wall mounted cleaners sink 304 stainless steel satin	402.95	
180300	SXL hand wash free standing right hole Ø22 304 st steel sat	746.42	88
180330	GENOU wall mtd hand wash right tap hole Ø22 304 st steel sat	498.89	88
180800	SD wall mounted water fountain 304 stainless steel satin	360.74	87
180820	SD water fountain with swan neck tap 304 st steel satin	435.37	87
181000	Surgical scrub trough high upstand L.700 304 st steel satin	1,432.64	82
181020	Surgical scrub trough low upstand L.700 304 st steel satin	1,304.74	82
181100	Surgical scrub trough L700 1 tap hole Ø22 304 st steel satin	1,432.64	82
181200	Surgical scrub L.700 2 tap holes Ø22 c-c 150 304 st st satin	1,432.64	82
181310	SXS hand washbasin w/o tap 304 satin st steel	277.85	89
181320	SXS hand washbasin w/o tap with upstand 304 satin st steel	329.79	89
182000	Surgical scrub trough high upstand L.1400 304 st steel satin	1,765.23	82
182020	Surgical scrub trough low upstand L.1400 304 st steel satin	1,706.39	82
182060	XL P floor std disposal sink horiz inlet 304 st steel satin	1,368.18	85
182070	XLP floor std disposal sink vert inlet 304 st steel satin	1,368.18	85
182100	Surgical scrub L.1400 2 tap holes Ø22 304 st steel satin	1,765.23	82
182160	XLS wall mtd disposal sink horiz inlet 304 st steel satin	1,376.66	85
182200	Surgical scrub L.1400 4 tap holes Ø22 c-c150 304 st st satin	1,765.23	82
182310	SXS hand washbasin mechanical complete 304 satin st steel	518.05	89
182320	SXS washbasin mechanical complete with upstand 304 satin st steel	569.99	89
182400	Wall mtd sink with splashback 304 pol satin stainless steel	345.38	84
183000	Surgical scrub trough high upstand L.2100 304 st steel satin	1,867.57	82
183020	Surgical scrub trough low upstand L.2100 304 st steel satin	1,790.80	82
183100	Surgical scrub L.2100 3 tap holes Ø22 304 st steel satin	1,867.57	82
183200	Surgical scrub L.2100 6 tap holes Ø22 c-c150 304 st st satin	1,867.57	82
18431015	WRAS SXS hand washbasin elect. complete 304 st steel	940.00	89
18432015	WRAS SXS hand washbasin elect. complete with upstand 304 st steel	990.65	89
185000	HYGIENE surgical scrub high upstand L.700 304 st steel satin	1,743.67	81
18502015	HYGIENE surgical scrub low upstand L.800 304 st steel satin	1,733.26	81
185100	HYGIENE surgical scrub L700 1 taphole Ø22 304 st steel satin	1,743.67	81
185200	HYGIENE surg scrub L700 2 tapholes Ø22 c-c150 304 st st sat	1,743.67	81
186000	HYGIENE surgical scrub high upstand L.1400 304 st st satin	2,156.57	81
18602015	HYGIENE surgical scrub low upstand L.1600 304 st steel satin	2,117.01	81
186100	HYGIENE surgical scrub L1400 2 tap holes Ø22 304 st st satin	2,156.57	81
186200	HYGIENE surg. scrub L.1400 4 tap holes Ø22 c-c150 304 st st	2,156.57	81
100200	THE GILAC Surg. Scr up L.1400 4 tap notes \$222 0-0130 304 St St	2,100.07	01

### **DELABIE** / Reference index

REF.	DESCRIPTION	£ (Excl. VAT)	P.
187000	HYGIENE surgical scrub high upstand L2100 304 st steel satin	2,627.85	81
18702015	HYGIENE surgical scrub low upstand L.2400 304 st steel satin	2,615.88	81
187100	HYGIENE surgical scrub L2100 3 tap holes Ø22 304 st st satin	2,627.85	81
187200	HYGIENE surg. scrub L.2100 6 tap holes Ø22 c-c150 304 st st	2,627.85	81
188000	Satin finish 304 st st hygiene hand washbasin w/ high upstand	749.23	83
188100	Satin finish 304 st st hygiene hand washbasin w/ 1 taphole Ø22	749.23	83
188200	Satin finish 304 st st hyg hand washbasin 2 tapholes Ø22 c150	749.23	83
188300	Satin finish 304 st st hyg hand washbasin 2 tapholes Ø22 & Ø30	749.23	83
374001	Hypereco liquid soap dispenser 0.9L white ABS	72.56	89
447100	TEMPOMATIC basin tap M3/8" 230/12V for panel 1-12mm no spout	479.16	68
453140	MINERALCAST wall mtd basin L1400 3 places Ø35 centre hole	1,893.49	35
454001A	MINERALCAST mounting bracket H525	231.55	35

REF.	DESCRIPTION	£ (Excl. VAT)	P.
454010	MINERALCAST mounting bracket H675	266.99	35
454120	MINERALCAST wall mtd basin L1200 2 places no tap hole	1,217.94	35
454122	MINERALCAST wall mtd basin L1200 2 places Ø35 centre hole	1,294.52	35
454180	MINERALCAST wall mtd basin L1800 3 places no tap hole	1,592.50	35
454182	MINERALCAST wall mtd basin L1800 3 places Ø35 centre hole	1,707.42	35
6110	HYGIÉNA waste with concave grid for basins, stainless steel	31.02	5
6110BK	HYGIÉNA waste matte black with concave grid for st st basin	52.96	5
757118	Neck tube F1/2" for DELABIE DELTACERAM urinal	46.11	-
757135	Neck tube F1/2" TEMPOSTOP TEMPOSOFT 2 for FINO urinal	49.29	51
757160	Neck tube F1/2" for DELABIE DELTA urinal before 04/2019	30.93	-
757162	Neck tube F1/2" for DELABIE DELTA urinal after 04/2019	61.37	53
827032	Inlet socket union for squat WC Ø28/32	29.20	71

References prefixed by \* are available while stocks last. References are listed in ascending alphanumerical order.

Unless otherwise agreed in writing these conditions constitute the only conditions upon which DELABIE UK Ltd. ("The Company") is willing to supply the goods specified.

#### The Company does not sell directly to members of the public:

- The price list is provided for guidance only and does not constitute a contract. The wholesalers and installers are free to determine their prices in accordance with current regulations, taking into account their costs, services and warranty costs they bear.
- The Terms and Conditions are valid for all wholesale customers.

For all other professionals (manufacturers, export, etc.) or for any special manufacturing request, please contact us.

### **ORDERS AND QUOTATIONS:**

These will be processed in order of receipt.

We do not accept open orders or orders for call-off.

All orders sent imply acceptance of our general terms and conditions of sale and customers waive any claims that may arise from clauses in their own documentation which may

The customer agrees to these terms from the moment that we receive the order, which cannot be cancelled. Orders are accepted without obligation to deliver the order in full in one delivery.

Our commercial representatives are not authorised

to agree additional terms verbally, or to provide verbal guarantees beyond those provided in the written contract. In the event of default or delayed payment, the Company will be entitled to suspend deliveries or cancel existing orders without any claim for damages from the customer. In the event of a change in circumstances of the buyer, we reserve the right to cancel existing orders or to demand

payment guarantees.
Our quotes do not amount to specifications; specifiers and professional installers are solely responsible for the choice of products according to their intended use, current regulations and recommended guidelines.

Deliveries are invoiced according to the conditions in place at the date of despatch. Prices are given without guarantee and they may be changed without notice subject to fluctuations in costs, VAT or other taxes, according to the prevailing economic conditions.

Price increases will be announced one month prior to their application, and they apply to quotes and orders in hand. Orders will be despatched free-of-charge for all deliveries within mainland UK, excluding express deliveries.

### **PAYMENTS:**

Unless otherwise stated, prices quoted are ex-works and are exclusive of value added tax. All prices will be subject to any value added tax at the appropriate rate. Payment terms, subject to credit approval and prior agreement, are strictly 30 days from invoice date. According to individual credit conditions and/or insurance requirements The Company reserves the right to request payment in advance of despatch of goods on receipt of order. We do not give discounts for early payment.

The company understands and will exercise its statutory right to claim interest and compensation for debt recovery costs under the Late Payment of Commercial Debts (interest) Act 1998 legislation if invoices are not paid according to agreed credit terms.

In the case of late payment a cash payment may be required, replacing existing conditions.

We will not accept any set-off, only our assets have a legal value.

### **DELIVERY TIMES:**

Despatch dates are indicative only and we shall not be liable for any delay or failure in carrying out our obligations where the delay or failure to deliver is caused by risks of manufacturing or where the cause is beyond our control. Delivery delay will not give rise to compensation payment or goods rejection.

### SHIPPING:

Orders are sent to our distributors. We do not deliver to site. The buyer assumes responsibility for carriage and packing costs for deliveries outside mainland UK. The carrier is solely responsible for their delivery, and in the event of delay, missing items, damage or other dispute, the customer must indicate this via the delivery driver's paperwork (either electronically or in hard copy) AND follow up with written notification sent by recorded delivery within 24 hours. A copy of this letter must be addressed to us.

### CLAIMS:

No claim will be allowed where the delay in reporting exceeds 8 days following receipt of the goods

The whole of the delivery cannot be rejected because of partial damages and shortages.

#### PROPERTY IN GOODS:

Notwithstanding any agreed terms of sale, the goods shall remain the property of the seller until payment is made in full. The failure to meet a payment deadline may result in the reclamation of these goods. The buyer assumes the risks of loss or damage, regardless of the means of delivery, as described in "DELIVERY TIMES" and "SHIPPING" above, as well as liability for the damage they might cause.

### WARRANTY AND RESPONSIBILITY:

Our finished goods are warrantied against any manufacturing defect for a period of 10 years, including electronic controls, excluding other electrical accessories (e.g. hand dryers, etc.) which have a 3-year warranty from the invoice date. This does not apply to products with an expiry date. Spare parts have a one-year warranty.

This warranty is limited to replacement or repair of defective components as determined by our workshops in France but excludes the costs of spoilage, handling and carriage or compensation, whatever they are. We are not responsible for handling charges and the cost of returning

products to our workshops.

Disasters or major water damage as a result of manufacturing defects are covered by our product and/or

public liability insurance.
Our warranty and responsibility does not include the following:

- installation that does not comply with the technical specification or current recommended guidelines; - worn parts;
- non-compliance with installation, user and maintenance
- other factors independent of our products' quality, for example: detergents or abrasive cleaning products, the action of hard water, foreign bodies (e.g. gravel, sand, iron filings, scale, etc.), chemical and electrolytic phenomenon;
- lack of supervision, poor storage or poor maintenance;
- product modifications or actions by the customer, or a third party, without our authorisation using non-DELABIE components and/or consumable items.
  - products past their expiry date.

The water-tightness of connections, joints and the product housing is the responsibility of the professional responsible for installation, and must be guaranteed by them. Warranty excludes joints, valves, washers and rubber seals. However they would be supplied if the warranty application requires them. Any finishes other than chrome or nickel are also excluded from the warranty.

In the event that the product has been discontinued or manufacturing methods have changed and replacements are not available, similar alternative products will be offered. Replacement under warranty will not extend the duration of the original warranty.

Legal warranty of latent defects applies in any event.

### SPARE PARTS:

Spare parts and mechanisms that are essential to ensure the correct operation of our products will be held in stock for the duration of the guarantee. They are listed at the back of our catalogues.

### RETURNS:

Goods may not be returned to us for credit without our prior written approval obtained by the buyer from the Company and they are received in a good state (determined by our goods inwards department). All transportation costs for returned goods must be paid by the buyer. Goods must be returned to our factory\* with good protective packaging. Deliveries less than a month old will be refunded at the invoiced price. For deliveries older than one month, a deduction will be made for checking, handling and administration costs. A repair and re-stocking fee will apply where appropriate.

Product returns are not permitted in the following circumstances: discontinued products, specially manufactured products, technical or aesthetic evolution of the product since the date of purchase, scratched or damaged products, products purchased more than one year previously, products with an expiry date. If sent to DELABIE, those products outside the scope of returns will be immediately destroyed/recycled, and will not be returned to the customer.

The schedule of standard deductions is as follows:

- return less than 1 month: refund at invoiced price
   return between 1 and 3 months: deduction of 15%

- return between 3 months and 1 year: deduction of 30% return after 1 year: no refund possible. return without prior agreement: additional deduction of 5% of the value of the goods with a minimum value of  $\pounds 50$  excl. VAT.
- DELABIE S.A.S.

18, rue du Maréchal Foch 80130 Friville Escarbotin – FRANCE

### **CLEANING - MAINTENANCE:**

Clean with slightly soapy water only, using a soft cloth or sponge, rinse and dry thoroughly. Do not use abrasive or chlorine-based products (with a hydrochloric acid base),

### PHOTOGRAPHS AND DRAWINGS:

All photos, drawings or illustrations are for illustrative purposes only, without contractual obligation, and may be subject to change without notice. We reserve the right to modify designs and dimensions without notice and without recourse. This applies to all references, dimensions, information contained in various documents, catalogues installation guides, price lists and websites, which can be modified or discontinued at any time without notice.

### INTELLECTUAL PROPERTY AND USE OF CONTENT:

The content (including but not limited to the information, text, graphics, data, images, photos, visuals, videos and soundtrack, and the format of all these elements and our catalogues, websites, etc.) are protected under copyright and/or other intellectual property. The contents are the sole property of their respective editors. Any copying, reproduction, use, adaptation, alteration, modification, translation, dissemination, complete or partial, of content, whether they belong to DELABIE UK Limited or a third party which has granted the rights to DELABIE UK Limited, by any means whatsoever, is illegal except for the limiting rights that are granted below, and/or private copying for the exclusive use of the copier. The content presented in our communication and business tools may be subject to change without notice and are provided without warranty of any kind, express or implied, and cannot give rise to any right to compensation. Protected content may be specifically identified by the following copyright notices: © or "All rights reserved".

The names and logos appearing in our catalogues and websites are registered trademarks. These distinctive marks are the exclusive property of DELABIE UK Limited third parties who have granted the rights to DELABIE UK Limited. Any use, complete or partial reproduction, or imitation of these marks is prohibited without prior express consent of DELABIE UK Limited.

Alteration and modification of the contents or their use for any purpose other than that authorised, constitute an infringement of DELABIE UK Limited's, or a third party's, property rights. With the following limitations, DELABIE UK Limited grants you the right to download and distribute the content:

- where the download function exists
- for non-commercial purposes
- in good faith
- for maintaining the proprietary notices intact, and for the publication or posting of existing content online, if such information is stated. This right should in no way be interpreted as a trademark or copyright license for the aforementioned content.

PERSONAL DATA PROTECTION:
In line with the General Data Protection Regulation (GDPR), DELABIE is doing everything necessary to limit to a bare minimum the collection of personal data, and its conservation and ensure its protection.

DELABIE only uses this data for its own use for purposes of information and commercialisation of its products. It is not, under any circumstances, given to third parties.

The right of access, rectification, removal and opposition to the processing in addition to the limitation and transferability of your data is possible on request to our Data Protection Officer (DPO) at DELABIE via email (dpo@delabie.fr) or recorded delivery with a photocopy of a photo ID to the following address: DELABIE, Henderson

House, Hithercroft Road, Wallingford, OX10 9DG.
To improve our services and for training purposes, calls to DELABIE may be recorded. These recordings will not be retained, and will be systematically deleted within a maximum period of 48 hours.

### TERRITORIAL EXCLUSIVITY:

Our wholesalers are authorised to sell in the UK and its offshore territories. For all other countries, the Company has entered into exclusive agreements with import and distribution companies.

In this context, our UK customers cannot sell our products outside their national borders unless they have express agreement from us.

### JURISDICTION:

These terms of business are governed by English and Welsh law. Acceptance of an order in stock constitutes a contract under English and Welsh law. All disputes arising from the contract in connection with these terms shall be subject to the exclusive jurisdiction of the English Court, even if there is an appeal and there are multiple defendants, and regardless of the delivery location or stipulated payment. The Company may vary these terms of business from time to time by giving you reasonable written notice. All clauses to the contrary will be considered void by the mere fact of having dealt with our company.

### **AVAILABLE CATALOGUES:**


**DOC 609UK:** Water Controls for Public and Commercial Places

**DOC 900UK:** Water Controls for Healthcare Facilities and Retirement Homes

**DOC 950UK:** Accessibility and Independence - Hygienic Accessories for Public and Commercial Places

DOC 750UK: Stainless Steel Sanitary Ware


**DOC 200UK:** Water Controls for Professional Catering











**DELABIE** 

UK RECOMMENDED PRICE EXCL. VAT FROM 01/01/2023 TO 31/12/2023

These prices may be subject to change









