



DELABIE's commitment





DELABIE, a manufacturer's expertise

DELABIE, a 100% family-owned French company, established in 1928, is the European market leader in tapware and sanitary accessories for the non-domestic market. It has a special offering for this market, with five ranges: Water controls for Public and Commercial places, Water controls for Healthcare facilities and Retirement homes, Accessibility and Hygienic Accessories, Stainless steel sanitary ware and other

Over 2,000 DELABIE manufactured products, **internationally renowned**, are exported from its factory in France to more than 90 countries. The company has 9 subsidiaries worldwide: Germany, Austria, Benelux, United Kingdom, Portugal, Spain, Poland, United Arab Emirates (Dubai) and China (Hong-Kong).

NEW PRODUCTS 2024 **DELABIE**

Our ambition: Water savings, Innovation, Performance, Design... all with a 30-year warranty.

Finding unique solutions, creating new technologies, registering patents, respecting environmental and international standards: at DELABIE, Research & Development is our driving force.

Water and energy savings, eco-friendly and stylish product design, ease of installation and maintenance are all fundamental to our company culture. This means we can provide constant support for commercial buildings, healthcare facilities and all other public places in their daily challenges.

Our DELABIE objective is to exceed your expectations, by taking our environmental impact into account during all stages of our process, from design to production, through delivery and up to final use. DELABIE is committed to **using sustainable raw materials that are recycled and recyclable** when creating our products. Use of heavy metals such as lead and nickel is limited, allowing our products to comply with the 4MS Initiative and to benefit from numerous certifications such as WRAS, ACS, KIWA, KTW, etc.

DELABIE products are the very antithesis of planned obsolescence. They have been specifically designed to last as long as possible and to be particularly easy to repair, equipping them with a significant ecological advantage. DELABIE also offers a 30-year warranty on products, and is committed to ensuring that they can be repaired for 50 years.


Lastly, user hygiene (touch-free operation) as well as system hygiene (daily anti-bacterial pipework flush) are at the core of our solutions. Our products are designed and developed to guarantee **complete hygiene in public and commercial places**.

Our aim in 2024, as it was in 2023, is to design new products which remain faithful to our trademark quality, renowned in France and around the world: **remarkable design and dependable manufacturing**. For every project, for every issue, there is a DELABIE solution made for you.

We hope you enjoy discovering our products

Would you like to know more about DELABIE? **Go to delabie.co.uk**, where you will easily be able to find all of our products and download **a large number of files and BIM objects** freely.

Our catalogues are, of course, available on request or on our website



PUBLIC AND COMMERCIAL PLACES / PP. 06 TO 15



TEMPOMATIC Recessed electronic WC flush valve



TEMPOMATIC dual control Recessed electronic WC flush valve



Deck-mounted time flow basin tap



TEMPOSTOP MIX 4 TEMPOSOFT 2 Deck-mounted time flow basin mixer



Recessed time flow shower

ACCESSIBILITY / ACCESSORIES / PP. 20 TO 27



3-in-1 Mirror cabinet



Be-Line® Stool



Be-Line® Black shower grab bars and seat



Basic + shower seat

HEALTHCARE FACILITIES / PP. 16 TO 19



Mechanical basin




Wall-mounted mixer with pressure-**BIOCLIP** spout

SANITARY WARE / PP. 28 TO 31







UNITO washbasin in matte black











____ Featured product: Refs. 464SBOX + 465000

TEMPOMATIC CONNECT CISTERN-LESS WC FLUSH SYSTEM RECESSED AND ELECTRONIC

Proven water savings

Cistern-less flush: proven system prevents leaks; powerful flush doesn't require multiple flushes.

Total hygiene

100% automatic flush activation with no manual contact. No cistern means no water stagnation or scale deposits that can encourage bacterial development.

Design

Recessed model, brushed stainless steel control plate.

Comfort

Touch-free automatic operation when the user leaves or voluntary activation by passing the hand in front of sensor; flush is instantly available; settings are easily adjusted via the DELABIE Connect mobile app. Suitable for people with reduced mobility.


Available as battery-operated model, with a matte black finish, and with or without frame system.







ene Co







Featured product: Refs. 464SBOX + 464050

TEMPOMATIC DUAL CONTROL RECESSED, AUTOMATIC OR VOLUNTARY

Proven water savings

Cistern-less flush: proven system prevents leaks; powerful flush doesn't require multiple flushes.

Hygiene

Touch-free electronic flush. No cistern means no water stagnation or scale deposits that can encourage bacterial development.

Design

Recessed installation, stainless steel control plate with matte black finish.

Comfort

Touch-free automatic operation when the user leaves or voluntary activation by pressing the antiblocking push-button; flush is instantly available. Suitable for people with reduced mobility.

Available as battery-operated model, with a brushed stainless steel finish, and with or without frame system.









TEMPOMATIC dual control recessed electronic flush system in matte black **464SBOX + 464050 -** Wall-hung 700 S WC pan **110710BK** Slimline toilet seat lid in black **102819 -** Wall-mounted toilet brush set with lid **4051BK -** Toilet roll holder **511966BK**





Featured product: Ref. 703000

TEMPOSTOP 3 DECK-MOUNTED TIME FLOW BASIN TAP

85% water savings

Time flow ~7 seconds, flow rate preset at 3 litres per minute.

Specifically designed for public places

Chrome-plated brass body, fixing reinforced by back-nut, sleek lines, automatic shut off.

Design

Elegant design that's built to last. Bright polished push-button, robust and intuitive.

Also available for wall mounting with AB anti-blocking system.















Featured product: Ref. 704900

TEMPOSTOP MIX 4 BASIN MIXER

Comfort

Temperature is adjusted via the control lever.

85% water savings

Time flow ~7 seconds, flow rate preset at 3 litres per minute.

Design

Elegant design that's built to last. Bright polished push-button, robust and intuitive.

Specifically designed for public places

Chrome-plated brass body, sleek lines, automatic shut off.

Single supply tap version also available, with AB anti-blocking system.













Featured product: Refs. 748BOX + 748218

TEMPOSOFT 2

80% water savings

Time flow ~30 seconds, flow rate preset at 6 litres per minute.

Comfort

Soft-touch operation suitable for all users.

Design

Recessed model with sleek, timeless design.

Easy to install and maintain

Adjustable waterproof housing for modular installation; can be accessed from the front without removing the valve.

Also available with shower head included.











TEMPOMATIC MIX 4 electronic basin mixer **49000015** - TEMPOMATIC 4 electronic soap dispenser **512031P** - RAINY shower head **710040** + **708040** TEMPOSOFT 2 recessed time flow shower kit **748BOX** + **748218** - Floor trap **683001UK**



NEW

BACTERIA HAVE NOWHERE TO HIDE!

Featured product: Ref. 2921TEP

MECHANICAL BASIN MIXER WITH THERMAL SHOCK FUNCTION

Infection control

Mixer specifically designed for healthcare facilities: spout with a tube with smooth interior; low volume of standing water in the body; no contact with chrome or nickel.

Anti-scalding safety

Pressure-balancing technology (EP): hot water flow rate reduced if cold water supply fails. Thermal shock feature without removing the control lever. Securitouch thermal insulation. Pre-set maximum temperature limiter.

Comfort

Stable temperature regardless of pressure and flow rate variations in the system. Ergonomic control is easy to grip.

Design

Also available with standard ceramic cartridge.













In the mechanical









NEW HYGIENE AND SAFETY IN THE BLINK OF AN EYE

__ Featured product: **Ref. 2611EP**

WALL-MOUNTED BASIN MIXER WITH REMOVABLE SPOUT

Infection control

Removable spout for internal cleaning. Body with narrow tubes with smooth interior. Low volume of standing water in the body.

Anti-scalding safety

Pressure-balancing technology (EP): hot water flow rate reduced if cold water supply fails. Thermal shock feature without removing the control lever. Securitouch thermal insulation. Pre-set maximum temperature limiter.

Comfort

Stable temperature regardless of pressure and flow rate variations in the system. Optimised hand washing.

Ergonomic

Hygiene lever for control without

Also available with a Hostaform® removable spout.







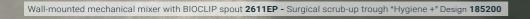




Ref. H9614P

In the wall-mounted

mixers range







Featured product: **Ref. 510207**

MIRROR CABINET WITH 3 FUNCTIONS COMBINING DESIGN & FUNCTIONALITY

3 functions

Integrated mirror, electronic soap dispenser and hand dryer. Backlit pictograms for intuitive use.

Design

Matte black finish. An ambient LED strip provides downlights for the basin. Universal, modern design.

Hygiene

Touch-free for improved hygiene.

Easy to use

Quick and easy to install with concealed fixings and adjustable hinges, plus a lock and standard DELABIE key. It only takes a single electrical connection, and the 3 functions are ready for action.

Available with paper towel dispenser. Two widths available: 600mm and 800mm.















Mirror cabinet with 3 functions **510207** - BINOPTIC MIX 2 electronic basin mixer **473130**





Featured product: Ref. 511418BK

BE-LINE® SHOWER STOOL DESIGN, COMFORT AND WELL-BEING

Innovative design

Adapted to everyone, eliminates the medicalised aspect for a feeling 30-year warranty, CE marked. of well-being.

Comfort

Large and ergonomic seat, non-slip surface.

Safety pack

Tested to over 200kg,











In the Be-Line®









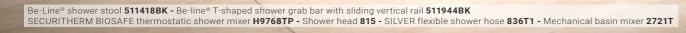








Ref. 511920BK













___ Featured product: **Ref. 511944BK**

NEW

RAISING THE BAR WITH THE BLACK BE-LINE® RANGE



Design & Elegance

Sleek lines and a discreet aesthetic which blend effortlessly into the space and erase the medical aspect. A matte black finish which provides a good visual contrast and matches all decorative styles.

Comfort & Well-being

Shower grab bars with an ergonomic flat face that prevents rotation for an optimal grip. Space saving for freedom of movement.

Safety Pack

A range that is designed for everyone and that will meet every eventuality.

Safety pack: tested to over 200kg, 30-year warranty, CE marked.
















BLACK BE-LINE® SHOWER SEAT LIFT-UP AND REMOVABLE

Design & Well-being

Transcends generations, eliminates the medicalised aspect for a feeling of well-being. A matte black finish which provides a good visual contrast and matches all decorative styles.

Discretion

Sleek lines, concealed fixings, lift-up for saving space.

Comfort

Large model and non-slip surface.

Safety Pack

Safety pack: tested to over 200kg, 30-year warranty, CE marked.

Removable and replaceable

Easy to unclip, can be temporarily replaced by a wall-mounted shower shelf when a seat is not required.









__ Featured product: **Ref. 510405**

BASIC + SHOWER SEAT WALL-MOUNTED LIFT-UP

Discretion

Sleek lines; concealed fixings; lift-up for saving space.

Comfort

Non-slip surface, space saving for freedom of movement.

Safety Pack

Safety pack: tested to over 200kg, 30-year warranty, CE marked.









Basic + lift-up shower seat **510405** - Basic T-shaped grab bar **35440W** - Mechanical pressure-balancing shower mixer **2739EP** Shower head holder **510110** - Soap dish **510120N** - Shower head **813** - SILVER flexible shower hose **836T3** - Floor trap **683001UK**



NEW MATTE BLACK BY INVITATION ONLY

Featured product: Ref. 120490BK

HEMI STAINLESS STEEL WASHBASIN

Black is a colour that can always be relied on, forever in fashion and timeless.

With a black waste and tap for a matching black look; with a chrome waste and tap for a "mix and match" look.

Easy to clean

Matte black HEMI washbasin 120490BK - BLACK BINOPTIC electronic tap 378035 - Matte black electronic soap dispenser 512066BK

Teflon® or PTFE is a non-stick material.





Vandal-resistant


Made from 304 stainless steel

(unbreakable), matte black Teflon®

finish or PTFE: withstands intensive use and chemical products.











STAINLESS STEEL UNITO WASHBASIN

Black is a colour that can always be relied on, forever in fashion and timeless.

With a black waste and tap for a matching black look; with a chrome waste and tap for a "mix and match" look.

Easy to clean

Teflon® or PTFE is a non-stick material.







Made from 304 stainless steel

use and chemical products.

(unbreakable), matte black Teflon®







Featured product: Ref. 120810BK

AVAILABLE DOCUMENTS:


DOC 609UK: Water Controls for Public and Commercial Places

DOC 900UK: Water Controls for Healthcare Facilities and Retirement Homes

DOC 950UK: Accessibility and Independence - Hygienic Accessories for Public and Commercial Places

DOC 750UK: Stainless Steel Sanitary Ware


DOC 200UK: Water Controls for Professional Catering











DELABIE















